

It's Your Office... We make it last a lifetime.



level[™] certification, based on the ANSI/BIFMA e3-2010 furniture sustainability standard, sets furniture manufacturers on a path toward greater sustainability over time. Based on environmental and social criteria set forth in the standard, a product's entire supply chain is assessed.

Certification assessment includes an evaluation of specific corporate policies and guidelines and an assessment of associated company manufacturing facilities. Products must meet quantifiable milestones of environmental and social performance at every step of development.

The quantitative assessment addresses four categories: material use, energy and atmosphere impacts, human and ecosystem health and social responsibility.

Manufacturers earn points in each of the four categories. The level[™] brand and its numeric rating of 1, 2 or 3 indicate what threshold of certification a product has achieved. level[™] 3 is the highest rating.



The GREENGUARD mark means that a product has been tested using stringent environmental chamber methods and found to meet GREENGUARD's Indoor Air Quality Standards. GREENGUARD Certified Products are low emitting and contribute minimal levels of pollutants to indoor environment.

What customers will look for in Certified Products:

VOC Emissions vs. VOC content

Has the product been tested in the last 12 months?

Has the product been proven to emit acceptable levels of VOC's and formaldehyde?

Is the product readily available?

Is the product competitively priced?

Has the product received independent third-party certification?

Buildings are LEED certified

Products are GREENGUARD certified



Global (Hospitality) has recently become the only furniture manufacture to-date to be certified under the hospitality's Green Key program. Global products can now contribute to a hotels operating and sustainable ratings helping them garner higher eco-ratings.

The Green Key Eco-Rating Program is a graduated rating system designed to recognize hotels, motels and resorts that are committed to improving their environmental and fiscal performance.

Based on the results of a comprehensive environmental selfassessment, hoteliers are awarded a 1-5 Green Key rating and provided with guidance on how to "unlock" opportunities to reduce environmental impacts and operating costs through reduced utility consumption, employee training, and supply chain management.



ISO 14001:2004 CGSB EMS 08035

ISO (International Organization for Standardization) is the world's largest developer and publisher of International Standards.

ISO 14001 is an international environmental management system which assures our customers that they are buying products from a company that cares about the environment, enhances the company's image and saves money.



Think Global

Think of this as your "showroom in a book". Inside, you will find hundreds of products at all price points – seating, desks, files, tables, panels and computer accessories – ready for quick delivery.

Our modern warehouse and shipping facilities provide the most popular products in our latest textiles and finishes.

Whether you order a chair, a bank of files or a complete office, our dealer network can provide you with whatever you need, when you need it. Together, we offer you a full range of Global products and services.



Desks & Workstations	
Filing & Storage	20
Tables	
Seating	40
Textiles & Finishes	98
3 Day Direct	
We Got You Covered	
Think Global Think Green .	
Ergonomics	fold-out
Index	. inside back cover

All dimensions are in inches. Prices shown are current manufacturer's suggested list prices at the time of printing. All applicable taxes are extra. Descriptions, specifications and prices are subject to change without notice. Errors and omissions are subject to correction. Color samples depicted in this guide are as close to actual as modern printing processes will allow. For terms and conditions, and warranty information, refer to the current Global List Price Book or contact your local authorized Global Dealer.

Product certifications* and industry organizations





 \bigcirc GREEN KEY Directory Supplier 2010





OFDA Dealers Choice Award Manufacturer of the Year


All Global products are protected by a comprehensive Lifetime Warranty. See page 110 for further details.

Seating shown with this icon can be custom ordered in hundreds of textiles. Best of all, your finished product will ship from our factories in as little as 3 days! See page 108-109 for more details.


JICKSHIP 3DAY

TTE

*Applicable to various products throughout this guide



Desks and Workstations



Princeton shown in Winter Cherry (WCR) and White (WHT) with Graphic (page 64) seating in Momentum Hue, Dandelion (HU14).

Princeton

Leave the work cubicle behind. Princeton is for a new generation that believes the office doesn't have to be 'the office'. It's more than just a new look, Princeton has a personality just like you.





One Person layout shown in Winter Cherry (WCR) and White (WHT) with Graphic seating (page 64) in Momentum Knack, Dark Roast.

 One Person layout as shown

 1 [PN3672DK]
 1 [PN1160DS]

 1 [PN2772CPL]
 1 [PN1848BFC]

 1 [PN57CWB]
 1 [PN1848BFC]

Top of page layout as shown 1 [PN3096COR] 1 [PN2772CPL] 1 [PN1552WDL]

\$3234

INstock Sample Layouts:

\$6008





1 [PN22MBF] 1 [PN3672DK] 1 [PN2972CRD]


77 72 | 2 [PN22MBF] 1 D] 1 [PN1552WDL]

\$4572

Layout P3SL

1 [PN3672DK] 1 [PN2772CPL]

Features:



A. Umbrella/Coat hook. **B.** Built-in Bookshelf. **C.** Concealed storage bench with cushioned top for added comfort. **D.** Slim style wardrobe for coats and accessory organization. **E.** Built-in lateral files blend in with the sleek overall design. **F.** Pull-out equipment shelf for fax machines and printers keeps things organized and clutter-free.



Layout P4SL (shown top of page) 1 [PN3096COR] 1 [PN2772CPL] 1 [PN1552WDL]

\$3234



1 [PN3096COR] 1 [PN2772CPL] 1 [PN2972CRD]

\$4330

\$1368

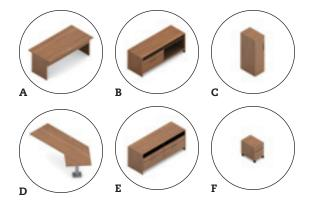
.....

..... \$2294



INstock Components:

	Model	Description	Dimensions	Price
A	PN3672DK	Freestanding Desk	36W x 72D x 29H	\$692
В	PN2772CPL	27"h Credenza with Pull-Out Equipment Tray - Left	72W x 24D x 27H	\$1602
С	PN1552WDL	52"h Wardrobe - Left	16W x 24D x 52H	\$716
D	PN3096COR	"J" Conference Top, Overlapping Right	96W x 46.5D x 29H	\$916
Е	PN2972CRD	Double Credenza	72W x 24D x 29H	\$1812
F	PN22MBF	22"h Mobile Pedestal with Box and File	16W x 22D x 22H	\$676



INstock Finish - Princeton



Top of page layout as shown

4 [PN3684DK] 2 [PN3672RFR] 2 [PN2984FCR] 2 [PN2372PCR] 4 [PN1160DS]	2 [PN3672RFL] 2 [PN2984FCL] 2 [PN2372PCL] 4 [PN3572CH] 4 [OPTION - EQS]
4 [PN1568TBĤ]	2 [PN1848BFC]
2 [PN24MBFC]	

Adaptabilities

Whether a workplace calls for individual use, teaming or hotelling, Adaptabilities offers an extensive range of matching modular components, in a choice of hundreds of finish combinations – from rich mahogany to contemporary solids.



INstock Sample Layouts:



1 [A3672DP]

29°

Layout A2SL 1 [A3672SPR]

104" 72"

Layout A3SL 1 [A2072CSL] 1 [A2448FB] 1 [A3672FI]

\$2236

\$3206

20-1 - 72-

Layout A4SL

1 [A3672DP] 1 [A72HOCB]



Layout A5SL 1 [A3672SPR] 1 [A2072CSL]

1 [A2072CK]

\$3394

\$3185

1 [A2448FB] 1 [A72HOCB]

\$3414

\$5780

\$2529

1 [A2072CK]



Layout A6SL 1 [A2072CSL] 1 [A2448FB] 1 [A3672FI] 1 [A72HOCB]



1 [A2448FL]

\$1903

\$2549

Layout A7SL 1 [A3672SPR] 1 [A2448FB] 1 [A2072CSL]



Layout A8SL 1 [A3672DP] 2 [A2036LF]




Layout A9SL 1 [A4896RT] 2 [A1616V] 2 [A2036LF]




Layout A10SL 1 [A4896RT] 2 [A1616V] 2 [A2036LF] 2 [ABC72] 1 [A72HOCB]



Top of page layout as shown



1 [A2072CSL] 1 [A2072CSR] 1 [A3672SPR] 1 [A4896RT] 1 [ADOOR72] 1 [ATB7016]

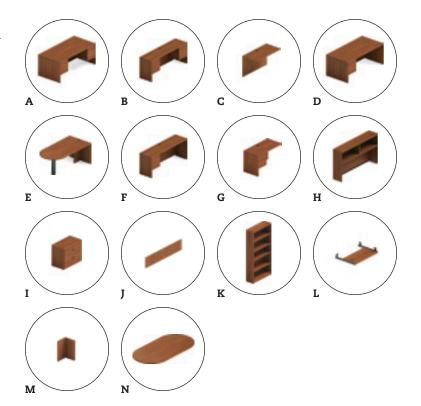


INstock Components:

	Model	Description	Dimensions	Price
А	A3672DP	Double Pedestal Desk	72W x 36D x 29H	\$1318
В	A2072CK	Kneespace Credenza	72W x 20D x 29H	\$1211
С	A2448FB	Flush Bridge	24W x 48D x 29H	\$437
D	A3672SPL/R	Single Pedestal Desk	72W x 36D x 29H	\$1100
Е	A3672FI	"D" Island	72W x 36D x 29H	\$787
F	A2072CSL/R	Single Pedestal Credenza	72W x 20D x 29H	\$1012
G	A2448FL/R	Flush Return	48W x 24D x 29H	\$803
Н	A72HOCB	Open Hutch	72W x 15D x 36H	\$865
Ι	A2036LF	2 Drawer Lateral File	36W x 20D x 29H	\$944
J	ADOOR72	Hutch Door Kit	17.75W x 15H	\$317
K	ABC72	Bookcase	36W x 12D x 72H	\$865
L	APOKL22	Pullout Keyboard	22W x 17D x 3.5H	\$221
М	A1616V	"V" Table Base (requires 2 per table)	16W x 16D x 28H	\$255
Ν	A4896RT	Racetrack Table Top	96W x 48D x 1.5H	\$787

INstock Finish - Adaptabilities





Adaptabilities

When planning your office with the versatile Adaptabilities, coordination of design and function is evident. Adaptabilities meets your needs – from reception areas to executive offices.



Features:

в



Reception layout shown in Tiger Maple (TMP) tops and White (WHT) chassis with Supra seating (page 58) in Arc-Com Yo-Yo, Sapphire #9 (AC-69148).

Reception layout as shown		Top of page layout as shown		
3 [A2036S3] 1 [A36205C] 7 [DPOST12] 2 [DGP1236] 2 [DATT30]	1 [A2048FL] 1 [A2048FR] 2 [DGP1248] 1 [DATT4W] 2 [DATT48]	1 [A2066NNL] 1 [A2465ESHL] 1 [A3672FPR] 1 [ADOOR72] 1 [APOKL22]	1 [A2436LK] 1 [A24PTFF] 1 [A72HOCB] 1 [AFPBBF22] 1 [ATB7016]	
	\$10178		\$7550	



С

A. Tops are 1" thick with 3mm plastic edge banding and a top-over-side edge panel design and have Narrow Support Legs with wire support pass through. B. Work Surface grommet / wire pass through. C. Hutch back panel has grommet / wire pass through at top. D. Hutch - Soft wire way for cable management at bottom. E. Optional steel drawer interior for heavy duty storage.
F. Locks are standard on all files, drawers and pedestals. G. Black handles are standard. Silver handles are available at no charge (specify as SIL when ordering).

Divide

Divide is easy to specify with so many size and panel finish options. Depending on office needs, individual work areas can be created to be semiprivate using glazed panels or visually private using laminate and fabric panels.





Four person layout shown in Tiger Maple (TMP) tops and Constellation Java (CSJ) chassis with Shadow seating (page 50) in Cumulus, Steamboat (CU83). Divide panels shown in Cumulus, Steamboat (CU83) with Tungsten (TUN) finish.

Four person layout as shown		Top of page layou	Top of page layout as shown		
4 [A2442RK] 4 [A36205C] 4 [AFPFF22] 4 [DLP1236] 8 [DTB1224]	4 [A2442LK] 4 [AFPBBF22] 4 [DGP1236] 20 [DPOST12] 4 [DTB1242]	4 [A2036LF] 2 [A2436RN] 2 [A36HOCB] 2 [AFPBBF19] 2 [APOKL22] 2 [MONTARMDE] 2 [DGP1236]	2 [A2072FNR] 2 [A3672FI] 2 [ADOOR36] 2 [AHS36] 2 [ATB3416] 2 [DFS24] 2 [DGP1272]		
	\$19184	2 [DGF1236] 4 [DPOST24] 2 [DPOST12]	2 [DGF1272] 2 [DTB1236]		

Price does not include lamps.

Features:



A. Vertical stacking of varying heights provide semi-private to private work areas. **B.** Available as fabric, glazed or laminate partitioning panels in an array of heights and widths. **C & D.** Built-in accessory rail is designed to accommodate off-desk accessories for worksurface organization.



Genoa

Genoa's extended corner island offers users an ergonomically correct Executive suite with ample area for computers of various sizes and shapes, in addition to everyday work materials, while providing an oversized worksurface for conferencing.



Shown in Constellation Java (CSJ) with Synopsis seating (page 56-57) in Urban White Sand (UR19).



One person layout shown in Quartered Mahogany (QTM) with Supra seating (page 58) in Sprinkle, Graphite (S111).

One person layout as shown 1 [G3672DP] 1 [G2066CK] Top of page layout as shown 4 [G3060SPR] 2 [G2036LF] 4 [G2040FL]

\$6630

\$1894

INstock Sample Layouts:

\$1894






Layout G2SL (shown above) 1 [G3672DP] 1 [G2066CK]



1 [G3672DP] 2 [G2036LF]

Α

Features:



A. Genoa features top-over-panel construction and detailing on all components. **B.** File drawers have full extension progressive steel bearing slides for extra durability and support.







1 [G2040FL]

\$1693

\$2623

\$1245

\$2895

10 | Globaltotaloffice.com



INstock Components:


	Model	Description	Dimensions	Price
А	G3672DP	Double Pedestal Desk	36W x 72D x 29H	\$973
В	G3060DP	Double Pedestal Desk	30W x 60D x 29H	\$772
С	G3060SPL/R	Single Pedestal Desk	30W x 60D x 29H	\$682
D	G2445SPR	Single Pedestal Desk	24W x 44D x 29H	\$533
Е	G2066CK	Knee Space Credenza	20W x 66D x 29H	\$921
F	G2040FL/R	Flush Height Return	20W x 40D x 29H	\$563
G	G2036LF	2-Drawer Lateral File	20W x 36D x 29H	\$825
Н	GHBC72	Bookcase	36W x 12D x 72H	\$866

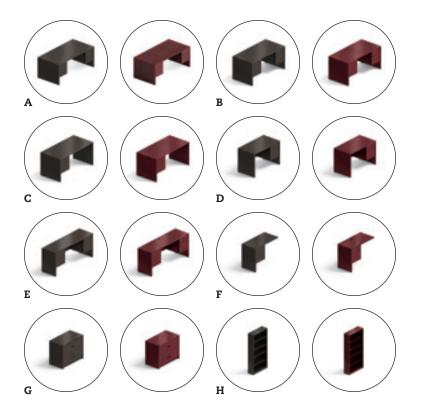
Top of page layout as shown

1 [G2036FR 1 [G2042FB		2 [G2036SC] 1 [G3072FI]
1 [G36205C	j (1 [G72HOCB]
1 [GDOOR7 1 [GPOKL22		2 [GHBC48] 1 [AHS72]
1 [TB7018]		

\$6889

INstock Finishes - Genoa





Zira works to make your work day more efficient. Endless work space components, hundreds of laminate finish combinations – and a host of contemporary options that allow Zira to fit the way you work.



Shown in Dark Espresso (DES) and Brushed Cobalt (BRC) laminate with Softcurve seating (page 45) in Contract Leather, Black (D534).



Two person layout shown in Tiger Maple (TMP) tops and Tiger Fruitwood (TFW) chassis with Alero seating (page 67) in Match, Green (MT27) and Caprice seating (page 88) in Match, Green (MT27).

Two person above layout as shown

(Shown with I thick)	ups)
1 [Z4272EDFR+Z1]	1 [Z4272EDFL+Z1]
1 [Z206016RL]	1 [Z206016RR]
2 [Z20M12PH]	2 [Z30M4EN]
1 [Z24M6BFCR+Z1]	1 [Z24M6BFCL+Z1]
1 [DGP1272]	2 [DPOST12]
1 [DCTT72]	. ,

\$12955

Top of page layout as shown (shown with 1 1/2" thick tops) 1 [Z4284FB33+Z1] 1 [Z16M7ECR] 2 [Z36M2E+B2] 1 [Z24M7BFCR] 2 [Z36M2E+B2] 1 [Z72S36H+Z1] 2 [ZVS20]

.....**\$10926** Pricing does not include lateral filing & storage shown against glass wall.



Two person layout shown in Winter Cherry (WCR) tops and Brushed Cobalt (BRC) chassis with Aspen seating (page 69) in Allante Vinyl, Celedon (A07E) and White (A48E). Shown with P1 leg.


Two person above layout as shown

1001 0111 1/2	unice tops)
[Z3672EPTL]	2 [Z203616RR]
[Z16M2BFS]	2 [Z72S23HN]
[ZHS72]	2 [DGP1236]

4 [DPOST12]




Edge Options:



A. 1" with 3mm Edge (A3). **B.** 1" with Bicut Edge (AR). **C.** 1.5" with 3mm Edge (C3). **D.** 1.5" with Bicut Edge (CR). **E.** 1.5" with Fluted Edge (CF).

Door Glazing Options:




A. Frosted Glazing/Silver Frame - Z1. B. Frosted Glazing/Black Frame - Z2. C. Ribbed Glazing/Silver Frame - Z3. D. Ribbed Glazing/Black Frame - Z4

Top of page layout as shown

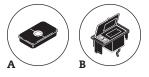
(shown with 1 1/2	thick tops)			
1 [Z2072CS4R]	1 [Z2072CS4L]	6 [Z36L2E]	2 [Z36L6EC+Z1]	1 [Z24L6ESHR]
1 [Z24L6ESHL]	2 [Z36S36TC+Z1]	1 [Z16S2ESHR]	1 [Z16S2ESHL]	2 [Z30S2PC]
4 [DPOST12]	2 [DGP1236]	2 [DPOST18]	1 [DGP1829]	2 [DPOST36]
1 [DGP3620]	1 [Z16S23DR+7K]	1 [Z16S23DL+7K]		

Handle Options:




A. Flared Silver - HS. B. Flared Black - HX. C. Flared Brass - HW. D. Square Edge Silver - HV.
 E. Square Edge Black - HU. F. Dimpled Nickel - HZ. G. Crescent Black - HO. H. Bar Silver - HQ.
 I. Bar Black - HR.

Accessories:



A. Worksurface Grommet - AG. **B.** Power Block - MSPDM

Monopost Options:



A. Round Post - Available in Silver 4" (P3), Black 4" (P4), Silver 5" (P5) or Black 5" (P6). B. Square Post - Available in Silver 4" (P1) or Black 4" (P2).

Dufferin

Dufferin presents a bold new approach for the office environment – the integration of wood veneer and laminate. Worksurfaces, drawer and cabinet fronts use genuine wood veneer while the chassis and cabinets are finished in laminate or wood veneer.





Managerial layout shown in Hazelnut (VHM) veneer with Platinum (PLT) laminate chasis and Tungsten (PL65) handles with M9 seating (page 54) in Contract Leather Chestnut (D540).

1 [DDDBE8436] 1 [ESM102A] 1 [DC10824] 1 [D108SH42] 1 [D25D22H72] 1 [DWD]	1 [TPML18] 1 [CMP66W] 2 [DWN] 1 [DTSA108H26] 1 [DBT4822CG]
1 [DWD]	

 Top of page layout as shown


 1 [DMID8442ED]
 1 [DCG9022NMN]

 1 [D902SH54G]
 1 [DTSA90H26]

 2 [D30D22W24H72R]
 1

\$22055

Features:



 A. Two inch knife edge. B. Color keyed grommets in Tungsten or Black. C. Coped edge on connecting worksurfaces. D. Square post leg in Tungsten or Black (round post optional). E. Aluminum frame glass doors. F. Tackboard with optional accessory rail. G. Power/data grommet in anodized Aluminum or Black. H. Rectangular two tone base (optional). I. All veneer finish (optional).





Two person layout shown in Hazelnut (VHM) veneer with Platinum (PLT) laminate chasis and Nickel Diamond (PL65) handles with Roma seating (page 62-63) in Autumn Orange (AO) with Match Orange (MT23).

Two person layout as shown

- 2 [DDDBE8436] 1 [DERR4822DCG] 1 [D27D22W24H72L] 2 [D842SH42G] 2 [CMP72W] 1 [DERL4822DCG] 1 [D27D22W24H72R] 2 [DTSA84H26]

Top of page layout as shown

1 [D7D20W24H 1 [D2D20W12H 1 [DBT4224TC 1 [CMP54]

H48]	1 [D15D20W36H48L]
2H48L]	1 [D7222T]
CG/S]	1 [DDDBE7230]

StreamLINE

StreamLINE series incorporates a rich laminate top with a sturdy steel chasis. This combination is great for heavy duty environments such as offices, schools, warehouses and factories.





One person layout shown in Bone (F29) metal with Tiger Fruitwood (TFW) laminate tops with Truform seating (page 78-79) in Imprint, Sand (IM72).

One person layout as shown		Top of
1 [SD3066BG] 1 [SH1566]	1 [SR2442RF]	2 [9330 1 [9PT] 2 [MOI
	\$2910	1 (SD2 2 (SHN 1 (SR2-

op of page layout as shown	
[9330P-2F1H]	1 [9PT5-3FL]
[9PT5-3FR]	2 [GWPSS18BBF]
[MONTARMDE]	1 [SD2472FNR]
[SD2472NFL]	2 [SH1542]
[SHMTB42]	1 [SR2442LF]
[SR2442RF]	2 [T1830]

\$13548

Features:



A. Standard locks have removable cores for keying alike. **B.** Pencil tray is standard on box-boxfile pedestals, File bars for side-to-side filing are standard on all file drawers. **C.** Full extension ball-bearing suspension on File drawers and 34 extension ball-bearing suspensions on file drawers provide smooth and durable drawer movement. **D.** Tops are 1 1/8" thick with matching 3mm edge.



One person layout shown in Light Grey (LGR) metal with Tiger Maple (TMP) laminate tops with Global Accord seating (page 42) in Softhide Vinyl, Light Neutral (AO2E).

One person layout as shown 1 [SD3672BB] 1 [SC2472BB]

Bridges




Bridges is a versatile series of work tables designed to enhance communication. Linear table assemblies maintain work and data/power service support while providing a user with the ability to define and facilitate their personal work style and space.



Shown in Designer White (DWT) laminate tops with Tungsten (TUN) legs with Roma seating (page 62-63) in Match, Orange (MT23) and Autumn Orange (AC70) back. Shown with 97WP-23BF Pedestals in custom orange finish. For additional colors and options please consult your local Global representative. Panels shown in Momentum Pensive, Lunette.



Features:



A. Leg frame finish is a durable, environmentally friendly epoxy powder coating. B. A built-in accessory rail is designed to accommodate off-desk accessories for workspace organization.
C. Tulip personal task light that can be desk mounted or freestanding. D. Several monitor arm options available.

One person layout shown in Designer White (DWT) laminate with Designer White (DWT) legs with Proietto seating (page 54) in Match, Orange (MT23). Round Table in Grey (GRY) finish with Designer White (DWT) legs.

One person layout as shown	Top of page laye	out as shown
1 [BR2ST1P3072] 1 [BR2PR42] 1 [BR2ABIM30]	3 [BR2ADES] 3 [BR2SL] 3 [BR2TB48] 3 [97WP-23BF]	3 [BR2AHD60] 1 [BR2ST3P3072] 3 [BR2WRM2448] 3 {BRPT01]
\$2605	. (

\$11368




Bridges enhancements coming soon!

eO+

Designed to meet the needs of today's small office environment, eO+ is aesthetically appealing, easy to specify, install and reconfigure, all at a surprisingly low cost.



eO+ Features



A. Partially Glazed Panels provide privacy and additional light. B. Closed and open overhead storage cabinets. C. Variety of freestanding and work surface supporting pedestals.
 D. Tackable fabric panels. E. Electrical and Data Bar can be panel mounted. F. Electrical and Data Receptacles can be work surface mounted. G. Dual Individual Electrical Receptacles can be work surface scoops provide wire management.

Top of page layout as shown

4 [EEPPG3654]	7 [EEP3666]	3 [EEP4266]	4 [EP66]
3 [GWPS24BBF]	6 [EMSG224P]	3 [EEWSB]	3 [EOR2442]
3 [EO90C3624]	3 [ECWSDL36P]	3 [ECOF1242]	3 [OBUSKEÝ5]
11 [EEOKP36]	3 [EEOKP42]	3 [EPTPBK]	

\$17638





	P
Α	В

A. PB2 180° Connector, equal

B. PB2L 90° Connector, equal

\$23

\$23

height Price

height Price



G. PB3 "T" Connector, equal height
Price \$23
D. PB4 4-way connector
Price \$23

Office Accessories

Global offers a wide selection of ergonomic accessories to enhance working comfort and productivity. All keyboard trays and accessories can be added to existing furniture.



KS20

INstock Laminate Pull-Out Keyboard Shelf - Shown in Avant Cherry (AWC) - Available in all laminate finishes 20W x 11D x 3.5H \$187



CD20

INstock Center Drawer with laminate front, 20" wide, recommended for use on small "L" shaped units, and on 60W x 30D and 66W x 30D desks - Shown in Avant Cherry (AWC) Available in all laminate finishes 20W x 18D x 3H \$150



\$192

W1518PDR INstock Pencil Drawer attaches to underside of any 24"D or 30"D worksurface - Black ABS plastic 15W x 18D x 2.25H



W1624PDR INstock Pencil Drawer attaches

Pencil Drawer attaches to underside of any 24"D or 30"D worksurface - Black ABS plastic 24W x 16D x 2.25H \$256



KBT-27

Keyboard Kondo II Height Adjustable pullout keyboard drawer with palm rest and Tyron surface mouse pad. 10° Negative lift - Black only 27W x 17.5D x 4.5H \$237



Task Light

 Flourescent with diffused cover, attaches under hutches and shelves - Black only

 TSL18 - 18W
 \$233

 TSL24 - 24W
 \$279

 TSL36 - 36W
 \$297

 TSL48 - 48W
 \$314



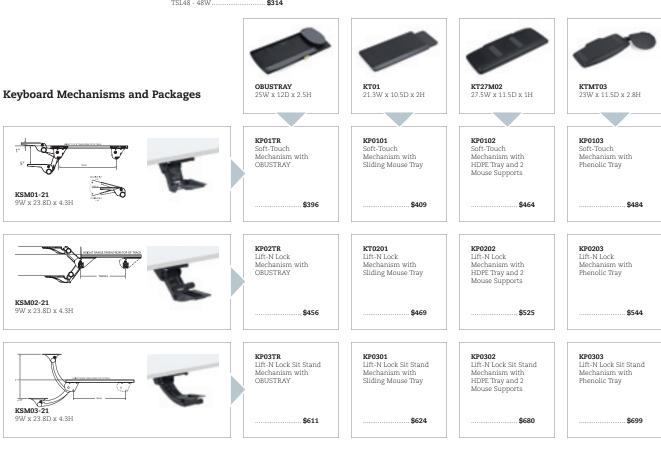
CPU-HC

Power Mover CPU Holder on casters Black only 5-11W x 15D x 10.5H \$130



MON1SSE

Single Screen, Single Extension Monitor Arm - Black (BLK) or Silver (SIL) inquire with your sales representative for pricing and more information



INstock Finishes - KS20 & CD20







Dark Espresso Avant Honey Constellation Java Quartered Mahogany DES AWH CSJ QTM Desks and Workstations | 19



Filing and Storage



1200P Lateral Filing (page 25) shown in Cloud (F23).

9300 Plus Lateral Filing 9100 Plus Lateral Filing

Designed with Full Pull Handles, both the 9300P & 9100P Series give you contract styling at an economical price.

*To comply with ANSI/BIFMA stability test, the lateral file counterweight must be used on all lateral files. Not stocked with the counterweight.



INstock 9300 Plus Models



9336P-2F1H

shown in Black (BLK)

INstock 36" Wide 2 Drawer Lateral File Shown in Desert Putty (DPT) 36W x 18D x 27.125H Price As Stocked \$604

INstock 9342P-2F1H 42" Wide 2 Drawer Lateral File Not shown 42W x 18D x 27.125H \$682 Price As Stocked





shown in Light Grey (LGR)



INstock 36" Wide 3 Drawer Lateral File Shown in Desert Putty (DPT) 36W x 18D x 40.5H Price As Stocked . \$803

9336P-3F1H

INstock 9342P-3F1H 42" Wide 3 Drawer Lateral File Not shown 42W x 18D x 40.5H \$890 Price As Stocked



shown in Light Grey (LGR)



9336P-4F1H INstock 36" Wide 4 Drawer Lateral File Shown in Desert Putty (DPT) 36W x 18D x 54H Price As Stocked \$1009

INstock 9342P-4F1H 42" Wide 4 Drawer Lateral File Not shown 42W x 18D x 54H \$1151 Price As Stocked



9336P/9342P-4F1H 9336P/9342P-4F1H shown in Black (BLK) shown in Light Grey (LGR)



INstock 36" Wide 5 Drawer Lateral File Shown in Desert Putty (DPT) 36W x 18D x 65.25H Price As Stocked . \$1271

9336P-5F1H

INstock 9342P-5F1H 42" Wide 5 Drawer Lateral File Not shown 42W x 18D x 65.25H \$1433 Price As Stocked





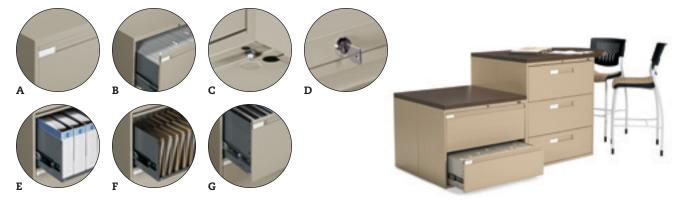
9336P/9342P-5F1H shown in Light Grey (LGR)

22 | Globaltotaloffice.com

shown in Black (BLK)

9336P/9342P-3F1H 9336P/9342P-3F1H

Features 9300 Plus and 9100 Plus:



A. Looped full pull handles. B. Full extension 3-stage ball bearing drawer suspension ensures easy drawer opening. C. Levelling glides keep the file case true, ensuring easy open drawers. D. Core removable cam locks are standard. E. Ring binder storage in "B" type receding door storage. F. Full depth shelves for legal documents. G. Fixed front drawers accommodate EDP binders using EDP side adapters ("B" opening). Two 9336P-2F1H, Two 9336-3F1H, Two Laminate Tops (one with Radius, special order) (Ride stool not included) Shown in Tahiti Sand (TSA) with Tiger Walnut (TWL) tops.

Price As Shown \$2814 (without tops)

Additional Features 9100 Plus:

- Welded corner fronts for a seamless look
- Drawer / Door stiffeners for increased rigidity

9100 Plus Models (normal lead time applies)

• Interior welded reinforcement gussets for increased cabinet rigidity



9136P-2F1H



9136P-3F1H

36" Wide 3 Drawer Lateral File Shown in Bone (F29) 36W x 18D x 40.5H Price As Stocked**\$1027**



9136P-4F1H

36" Wide 4 Drawer Lateral File Shown in Bone (F29) 36W x 18D x 54H Price As Stocked**\$1314**



9136P-5F1H

36" Wide 5 Drawer Lateral File Shown in Bone (F29) 36W x 18D x 65.25H Price As Stocked**\$1632**

INstock Finishes - 9300 Plus Lateral Files



1900P Lateral Filing

*To comply with ANSI/BIFMA stability test, the lateral file counterweight must be used on all lateral files. Not stocked with the counterweight.

1900P Files are standard with height adjustable levelling glides. Cabinets are 19.25" deep with 12" high drawers. Mechanical interlock system prevents tipping by allowing only one drawer to be open at a time. Counter weight balances standard on 2, 3 and 4 high cabinets.



INstock 1900P Models



1936P-2F12

INstock 2 Drawer Lateral File Shown in Desert Putty (DPT) 36W x 19.25D x 27.14H Price As Stocked \$595



INstock 4 Drawer Lateral File Shown in Desert Putty (DPT) 36W x 19.25D x 51.89H Price As Stocked . \$945



1936P-5F12 INstock

5 Drawer Lateral File Shown in Desert Putty (DPT) 36W x 19.25D x 66.39H Price As Stocked . \$1120



Additional 1900P Model (normal lead time applies)

1936P-3F12

3 Drawer Lateral File Shown in Bone (F29) 36W x 19.25D x 39.52H \$750 Starting At...



1936P-2F12 1936P-2F12 shown in Black (BLK)

shown in Light Grey (LGR)



1936P-4F12 shown in Light Grey (LGR)



1936P-5F12 1936P-5F12 shown in Black (BLK) shown in Light Grey (LGR)

Desert Putty DPT

INstock Finishes - 1900P Lateral Files

Black BLK

Light Grey LGR

1200 Lateral Filing

The 1200 Series, a true "Solution Series" allows you to customize cabinets to meet your own personal storage requirements.

*To comply with ANSI/BIFMA stability test, the lateral file counterweight must be used on all lateral files. Not stocked with the counterweight.





1236P2FF



1236P4FFFF

4 Drawer Lateral File - Four fixed fronts Shown in Desert Putty (DPT) 36W x 18D x 54H Starting At.....**\$1168**

Features:



5 Drawer Lateral File - Top drawer receding with roll out shelf and four fixed fronts -Shown in Desert Putty (DPT) 36W x 18D x 65.875H

36W x 18D x 65.875H Starting At..... **\$1451**



1236P6SRFFFF



A. Horizontal lines match up / Half height 6" drawers are available to store DVD's & CD's / All locks are located at the beltline height & are ADA compliant for ease of access. **B.** Optional posting shelves are available. **C.** Binder storage is available. **D.** Optional end-tab filing is available. **E.** Houses letter, legal & A4 folders.

2500 Vertical Filing

Available in 2, 4 or 5-drawer configurations. Standard with "d" pull color match label holders along with color coordinated drawer pulls and thumb latch.



INstock 2500 Models



INstock 25-200 25"D 2 Drawer Vertical File - Letter Shown in Desert Putty (DPT) 15.15W x 25D x 29H Price As Stocked \$261

INstock 25-250 25"D 2 Drawer Vertical File - Legal Shown in Desert Putty (DPT) 18.15W x 25D x 29H Price As Stocked ... \$306



INstock

25-400 25"D 4 Drawer Vertical File - Letter Shown in Desert Putty (DPT) 15.15W x 25D x 52H Price As Stocked \$350

INstock 25-450 25"D 4 Drawer Vertical File - Legal Shown in Desert Putty (DPT) 18.15W x 25D x 52H Price As Stocked \$402



25"D 5 Drawer Vertical File - Letter Shown in Desert Putty (DPT) 15.15W x 25D x 64.25H Price As Stocked ... \$514



INstock Field Installable Lock Kit Price As Stocked \$16

INstock LK26-50 Field Installable Lock Kit - Pack of 50 Price As Stocked \$645

INstock Finishes - 2500 Vertical Files



25-200 25-200 shown in Black (BLK)



shown in Light Grey (LGR)

25-250 shown in Black (BLK)

25-250 25-400 shown in Light Grey (LGR) shown in Black (BLK)

25-400 shown in Light Grey (LGR)

25-450 shown in Black (BLK)

25-450 shown in Light Grey (LGR)

25-500 25-500 shown in Light Grey (LGR) shown in Black (BLK)

Black BLK

Desert Putty DPT

Light Grey LGR

26 | Globaltotaloffice.com

2600 Vertical Filing

High end styling at an economy price. Colorcoordinated drawer pulls and a thumb latch are standard. Available in letter or legal file size with full extension ball bearing suspensions to complete the style. Field installable lock kit available for non-locking models.





26-200

26-250





Pedestals

Complete your office with these value packed pedestals which are offered in 19", 23" and 29" depths, as well as 21", 27 1/8" and 28" heights. Ball bearing suspension on box/file drawers ensure smooth drawer action.



G Series Pedestals



GWP-23BBF

GMP-23BBF



15W x 23D x 28H Price As Stocked **\$458**



GWP-23BBF

shown in Black (BLK)



GWP-23BBF shown in Light Grey (LGR)



GWP-23FF INstock



GMP-23FF

15W x 23D x 28H Price As Stocked **\$458**



GWP-23FF shown in Light Grey (LGR)

1900 Series Pedestals



19FP23BBF INstock 19FP23BBF box/box/file Pedestal Shown in Desert Putty (DPT) 15W x 22.625D x 27.625H Price As Stocked\$330

19WP23BBF

shown in Black (BLK)





shown in Light Grey (LGR) 19WP23FF shown in Black (BLK)



28 | Globaltotaloffice.com

File Buddy

File Buddy mobile swivel stool is the comfortable solution for filing and other tasks that take you around the office. Available in two heights and vinyl, fabric or leather upholstery.



INstock 3ť Pneumatic swivel stool with 5"

pneumatic lift - Shown in Leatherite Vinyl Black (70) 14dia x 16.5H - 21.5H Price As Stocked \$250

INstock Vinyl - File Buddy





Pneumatic swivel stool with 10" pneumatic lift - Shown in Leatherite Vinyl Black (70) 14dia x 22.5H - 32.5H Starting At ... \$294





9336-S72L

INstock Storage Cabinet with one fixed center shelf, three adjustable shelves Shown in Desert Putty (DPT) 36W x 18D x 72H \$516 Price As Stocked .



9336P-S72L INstock

9336P-S72L

shown in Black (BLK)

Storage Cabinet (Looped Full Pull) with one fixed center shelf, three adjustable shelves - Shown in Desert Putty (DPT) 36W x 18D x 72H \$516 Price As Stocked

Storage Cabinets



9336P-2S1

9336-2S1 Storage Cabinet Shown in Light Grey (LGR) 36W x 18D x 27.125H Starting At. \$373

9336-2S1

9336P-2S1 Storage Cabinet (Looped Full Pull) Shown in Light Grey (LGR) 36W x 18D x 27.125H

INstock Finishes - Storage Cabinets



9336P-S42L

9336P-S42L Storage Cabinet (Looped Full Pull), one fixed center shelf, one adjustable shelf Shown in Light Grey (LGR) 36W x 18D x 42H \$416 Starting At..

9336-S42L Storage Cabinet One fixed center shelf, one adjustable shelf - Not shown snown 36W x 18D x 42H Starting At..... \$416



9336-S72L

shown in Black (BLK)



9336-S72L

shown in Light Grey (LGR)



shown in Light Grey (LGR)











Light Grey LGR





Tables



Alba Tables (page 32-33) shown in Tiger Maple (TMP) with Tungsten Legs (TUN) and Built-up Self Edge with Caprice (page 88) seating in CF Stinson Elderberry, Chestnut (YESS).

Alba

Designed by Zooey Chu to complement today's casual business environments, Alba looks at ease anywhere people gather. The full range of Global laminates and five different edge treatments make Alba easy to coordinate with all Global desking and modular furniture products.



INstock Alba Models



GRT8WLTMME

INstock **TRENOVE GRT10WLTMME 10' x 48" Racetrack Table with matching T-mold wood grain edge and ladder base** Shown **far** above in Dark Espresso (DES) with Black ladder base with Synopsis seating 48W x 120D x 29H Price As Stocked \$1451

INsto<u>ck</u> **CRTSWLTMME 8' x 48" Racetrack Table** with matching **T-mold wood grain** edge and ladder base Shown in Avant Honey (AWH) with Black ladder base 48W x 96D x 29H

Price As Stocked . \$1039 INstock GRT6LTMME 6' x 36" Racetrack Table GRTBLIMME 6' x 36" Kacetrack Table with T-mold wood grain edge and ladder base Shown opposite page in Avant Honey (AWH) with Black ladder base with Roma seating 36W x 72D x 29H

\$902

Price As Stocked

GC42CFTMME

INstock Round Top Laminate Meeting Table Shown in Avant Honey (AWH) with Black ladder base 42dia x 29H Price As Stocked \$640

INstock Finishes - Alba



GC42SFTMME

INstock Square Top Laminate Meeting Table Shown in Avant Honey (AWH) with Black ladder base 42W x 42D x 29H \$640 Price As Stocked

G42CFTMME & G42SFTMME - Avant Honey [AWH] with Black legs. GRT10WLTMME, GR8WLTMME & GR6LTMME - Avant Honey [AWH] and Dark Espresso [DES] with Black legs.



GR6LTMME 6' x 36" Racetrack Table with T-mold edge and ladder base. Shown in Avant Honey with Black base with Roma seating (page 62-63).

Alba Edge Options



Self Edge (standard)

Alba Table Shapes



Bullnose Edge (BN)



*3mm T-Mold Edge (TM)



Built-Up Edge (BU)

Slant Edge (ZS)



Laminate Boardroom Boat Shape

From small meeting rooms to large boardrooms, Global has a complete selection of meeting and conference tables to meet your business needs. With a variety of contemporary styles, you can customize your choice of top shape and base. The durability of this top quality laminate will provide years of lasting beauty.



INstock Boat Shape Laminate Models





Boat Shaped Top





GCT10WBX2BU

INstock 10' x 48" Boat Shaped Table with Built-up Self Edge and Slab Bases Shown in Avant Honey (AWH) 48W x 120D x 29H Price As Stocked \$1360



GCT8WBXBU

INstock 8' x 48" Boat Shaped Table with Built-up Self Edge and Slab Bases Shown in Avant Honey (AWH) 48W x 96D x 29H Price As Stocked \$1119



GCT6BXBU INstock 6' x 36" Boat Shaped Table with Built-up Self Edge and Slab Bases Shown in Avant Honey (AWH) 36W x 72D x 29H Price As Stocked \$859



GCT10WBX2BU shown in Quartered Mahogany (QTM)



GCT6BXBU shown in Quartered Mahogany (QTM) **INstock Finishes - Boardroom**



Avant Honey [AWH], Quartered Mahogany [QTM].

Laminate Boardroom **Racetrack Shape**

Tables are designed to stand alone or can be used with any of Global's desking or modular furniture product series. Tables are made from thermally fused, high performance laminate for easy maintenance. This top quality laminate provides strength and durability for long lasting performance.



INstock Racetrack Shape Laminate Models







GRT10WABN

INstock 10' x 48" Racetrack Table with Bullnose Edge and Arched Bases Shown in Avant Honey (AWH) 48W x 120D x 29H \$1331 Price As Stocked ...



GRT8WABN INstoc 8' x 48" Racetrack Table with Bullnose Edge and Arched Bases Shown in Avant Honey (AWH) 48W x 96D x 29H \$1166 Price As Stocked



GRT6ABN INstock 6' x 36" Racetrack Table with Bullnose Edge and Arched Bases Shown in Avant Honey (AWH) 36W x 72D x 29H \$957 Price As Stocked .



INstock 42" Round Table with Cross Base Shown in Avant Honey (AWH) 42W x 29H Price As Stocked \$543









Junction

Junction is an affordable solution for boardroom, classroom and presentation room applications. Freestanding configurations are also possible by adding legs, allowing worksurfaces to be easily reconfigured while providing flexibility for changing classroom and boardroom environments.

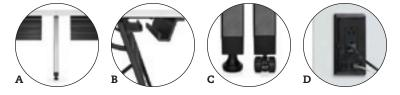




Above: JNR2448 Rectangular Top and JNHFS2454 (Half Round Top) in Tiger Maple (TMP) laminate and GJNLEG24 legs in Tungsten (TU2) with Global Accord (page 42-43) seating. Total Price as shown Starting At (seating not included) **\$2438.**

Top of Page: JNRU2472 Rectangular Table Tops and JN5S2424 Keystone Table Top in Winter Cherry (WCR) laminate, and GJNLEG24 legs in Tungsten (TU2) with Roma seating (page 62-63). Total Price as shown Starting At (seating not included) **\$3346**.

Junction Features:



A. A shared leg configuration provides more legroom and decreases the overall costs. **B.** Options include: Modesty Panel with integrated wire trough and / or large Electrical Manager. **C.** Glides are standard, casters are optional. **D.** Optional Power/Data Module.

Junction Table Top Shapes:



Rectangular

Half Round

Sample Packages:



Layout Junction A

2 [JNR2448] 2 [JNHFS2448]



Layout Junction B (shown top of page) 4 [JNRU2472] 4 [GJNLEG24]

1 [JN5S2424] 2 [JNLEG]

\$2156


4 [GJNLEG24] 2 [JNLEG]

\$3346

Keystone

Bungee comes complete with table tops, legs and Bungee cords, allowing quick and easy reconfiguring of table settings without using any tools. The multi-usage Bungee Tables are an affordable investment for growing companies looking for versatile and efficient meeting solutions. Ideal for classrooms, training rooms and boardroom settings.





Bungee Leg Options:

A. Tapered with Casters - Tapered legs for a functional appeal.
 B. Tapered with Glides - Glides are adjustable.
 C. Spider with Casters - Optional locking casters adjust 3mm to 10mm in height.
 D. Spider with Glides - Spider legs project a progressive style.

Mobile Flip Top Nesting Table

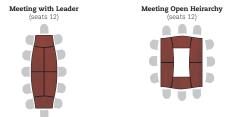


An easy-to-release mechanism allows the table top to be flipped and "nested" together to save space when not in use. Available on specific models only.

Above: Bungee cords connect tables securely and may be arranged without risk of damage to tops or connectors. The innovation lies with the unique "bubble molding" edge design which compresses under the tension of the cords and creates a seal that serves to locate and align interconnected tables.

Top of Page: B2036RES Rectangular Table Tops with B36MP13 Modesty Panels in Avant Honey (AWH) laminate with Spider Legs in Black with Sonic seating (page 94). Total Price as shown Starting At (seating not included) **\$7112**.

Bungee Package Configurations:



Folding Tables

Folding Tables have protective plastic corners, vinyl T-mold edging and a locking mechanism.

"Price shown is FOB Global distribution center, not delivered pricing. All orders will be charged freight, except orders containing other Global products totalling \$2,000 list or more, before adding folding tables. Any Inside Delivery & Set-up charge for these products must be quoted separately





GNFFT3072*

INstock Rectangular Folding Table Shown in Grey (GRY) 72W x 30D x 29H Price As Stocked . \$164

INstock Finishes -**Folding Tables**



Walnut [W], Grey [GRY]

FTD Table Dolly accommodates all rectangular folding tables. Tables stack up to 10 high Black finish 82W x 26D x 7H

Starting At

FTD96 Table Dolly accommodates 8' rectangular folding tables. Tables stack up to 10 high Black finish - Not shown 96W x 26D x 7H

\$914

Starting At. \$1100

Lite-Lift II Tables

Lite-Lift II is ideal for applications that require a lightweight and easy to clean folding table. Table tops are polypropylene and fully water resistant.

*Price shown is FOB Global distribution center, not delivered pricing. All orders will be charged freight, except orders containing other Global products totalling \$2,000 list or more, before adding folding tables. Any Inside Delivery & Set-up charge for these products must be quoted separately.





FRT72B*

INstock Lite-Lift II Folding Table Shown in Oyster Grey 72W x 30D x 29.25H \$247 Price As Stocked

INstock Finish -Lite-Lift II Table



FRT48B*

Lite-Lift II Folding Table Shown in Oyster Gre 48W x 24D x 29.25H Starting At. \$186

FRT60B* Lite-Lift II Folding Table Not shown 60W x 30D x 29.25H Starting At \$227

FRT96B* Lite-Lift II Folding Table Not shown 96W x 30D x 29.25H Starting At. \$336

Glass Top Occasional Tables

G Tables have a polished edge glass top set in a round or square leg steel frame.

Laminate Occasional Tables

Ideal for reception areas - colors coordinate with all Global desks, conference tables and accessories.



AG3

AG3 End Table with square legs 24W x 20D x 20.5H Starting At .. \$831

AG2 Coffee Table with square legs Not shown 30W x 30D x 15.5H Starting At \$1011



XG3 End Table with round legs 24W x 20D x 20.5H

Starting At .. XG2 Coffee Table with round legs

\$831

Not shown 30W x 30D x 15.5H Starting At \$1011



GCYP3021

GCYP3021 Plinth Cylinder Table with recessed base - Shown in Avant Honey (AWH) 30dia x 21H Starting At \$571

GCY3021 Cylinder Table with flush base Not shown 30dia x 21H Starting At. \$521




GCU2421

GCU2421 Cube Table with flush base Shown in Black (BLK) 24W x 24D x 21H Starting At. \$458

GCUP2421 Plinth Cube Table with recessed base - Not shown 24W x 24D x 21H Starting At \$501

Dawson Tables

Dawson Tables feature elegant lines and details and were specifically created to offer a design-sensitive look that coordinates with the wood finishes and details of Global's lounge seating and casegoods.



Starting At..

Shown above left to right 3374-G in Walnut (TWM) finish with glass top, 3376-G in Walnut (TWM) finish with glass top, 3374-G in Walnut (TWM) finish with glass top. Shown with Prairie seating (page 85) in CF Stinson Seagrass, Bamboo (Y573) with Walnut (TWM) legs.



Citi Tables complement the contemporary timeless decor of many offices.

Wind Tables

\$915

Classic, contemporary and refined are the words most often used to describe the Wind Table series. Wind Tables are available in coffee and end table formats as well as standard-height meeting or dining tables.



7885

INstock 7885 End Table with Laminate Top 24W x 20D x 20H \$508 Price As Stocked

7887 Coffee Table with Laminate Top Not shown 40W x 20D x 15H Starting At \$529



7886

7886 End Table with Glass Top $24W \ge 20D \ge 20H$ Starting At .. \$717

7888 Coffee Table with Glass Top Not shown 40W x 20D x 15H Starting At \$824



3870 Round Corner Table with Laminate Top - Shown in Constellation Java (CSJ) with Chrome (CH) 24W x 24D x 17H \$626 Starting At ...

3860 Round Corner Table with MDF Top Not shown 24W x 24D x 17H Starting At \$903



3356 Square End Table with MDF Top Shown in Charcoal (CHR) with Chrome (CH) 24W x 24D x 17H Starting At. \$727

3366 Square End Table with Laminate Top Not shown 24W x 24D x 17H Starting At.. \$572



Seating



Aspen (page 69) shown in Allante, White (A48E). Princeton (page 4-5) shown in Winter Cherry and White (WWC).

Global Accord

This award-winning series features classic styling with a finely detailed polished aluminum arm. The sling style back is upholstered with rolled and pleated details, and is available in an array of fabrics, vinyls or fine Italian leathers. Designed by Zooey Chu.

Ergonomic Features: A, B, C, M, N, S



INstock Global Accord Models



INstock 3 2670-4 High Back Tilter - Fabric Shown in Softhide, Onyx (SO47) 25W x 25D x 44H Price As Stocked \$885

2670LM-4 High Back Tilter - Leather/ Mock - Not shown Starting At. \$1053



Softhide. White Sand (SO45)




INstock 35 2671-4 Medium Back Tilter - Fabric Shown in Softhide, Onyx (SO47) 25W x 25D x 37H Price As Stocked \$857

2671LM-4 Medium Back Tilter -Leather/Mock - Not shown Starting At \$1026



Sand (SO45)





A. Sling style back with rolled and pleated details (Global Accord). B. Breathable mesh back (Global Accord Mesh). C. Lumbar area provides additional support. D. Polished aluminum arms with soft touch armrests. E. Standard polished cast aluminum base. F. Optional Black finish base (non-stocked option)

INstock Vinyl - Global Accord



Softhide Vinyl - White Sand [SO45], Onyx [SO47]



Global Accord Mesh

The breathable mesh back promotes airflow and comfort while gently supporting the natural curve of the spine to reduce fatigue. Designed by Zooey Chu.



INstock Global Accord Mesh Models



2676-4

INst 3f 2676-4 Mesh High Back Tilter - Fabric Shown in Urban, Granite Rock (UR20/ VU19) 25W x 25D x 44H \$924 Price As Stocked

2676LM-4 Mesh High Back Tilter -Leather/Mock - Not shown Leather/Mock Starting At \$1037



Urban, Black Coal (UR22/VU19)



INstock 3

2677LM-4 Mesh Medium Back Tilter -Leather/Mock - Not shown Leather/Mock Starting At \$1001



2677-4

Urban, Black Coal (UR22/VU19)

Additional Mesh Colors (normal lead time applies)















VU11 Sandy Beach Desert Sand

VU12 Orange Sunset Chocolate Fountain

VU14 Arctic Blue





VU16 Tidal Wave

INstock Fabrics - Global Accord Mesh









VU19

Urban - Granite Rock [UR20], Black Coal [UR22] Mesh - Coal Black [VU19]

Concorde

Concorde seating represents the executive standard in seating. Revolutionary push button controls located on the armrest provide state-of-the-art ergonomic adjustment for exceptional comfort and support.

Ergonomic Features: A, B, C, D, E, L, M, N, Q, T



INstock Concorde Model





2424-18 (front

INstock Executive 24 Hr High Back Synchro-Tilter Deluxe Shown in Contract Leather, Black (D534) 28.5W x 27D x 50H Price As Stocked \$2826







2409 Presidential High
Back Synchro Tilter Deluxe
Starting At2406-1
Multi-'
StartinStarting At\$4519

2406-18 Pulsor Multi-Tilter Deluxe Starting At \$3428 2425 Executive 24 Hr Low Back Synchro-Tilter Deluxe Starting At \$2021

24hr





A. Push button adjustment - Simply push to activate control. **B.** Tilt Lock Adjustment - Releases the chair tilt into a free float position that follows the user's movement providing continuous support through a full range of motions. **C.** Seat Height Adjustment - Adjusts the seat height to accommodate the full spectrum of body sizes. **D.** Sliding Seat Adjustment - Slide the seat in and out to match the length of your thighs. **E.** Back Height Adjustment - Lifts easily into one of six preset positions to provide superior lumbar support and maintain the natural 'S' curve of the back.

INstock Leather - Concorde



Contract Leather - Black [D534]

Softcurve

The tufted upholstery details and plush comfort make Softcurve a prestigious choice for executive, managerial and guest seating applications.

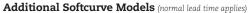
4690LM-3 Ergonomic Features: A, B, C, F, G, H, M, N, S 4696LM-4 & 4697LM-4 Ergonomic Features: A, B, C, M, N, S



INstock Softcurve Models



INstock High Back Multi-Tilter with height adjustable arms (SC) - Shown in Leather/Mock Leather Black (450/550) 26W x 27D x 45.5H \$1068 Price As Stocked



4696LM-4

INstock

Leather Black (450/550) 25W x 28D x 43H

Price As Stocked



Knee-Tilter Starting At \$1157



Multi-Tilter Starting At \$1007

High Back Tilter with cast aluminum arms and base - Shown in Leather/Mock



Knee-Tilter Starting At \$1179

\$1010



INstock Medium Back Tilter with cast aluminum arms and base - Shown in Leather/Mock Leather Black (450/550) 25W x 26D x 37.5H \$952 Price As Stocked



4698LM Armchair Starting At \$891

Features:



A. Height Adjustable Arms (SC) with soft touch urethane armcaps on 4690LM-3. B. Polished aluminum arms with a partial wrap around on 4696LM-4 and 4697LM-4. **C.** Black High Spider Base. **D.** Polished Aluminum Base

INstock Leather - Softcurve



Leather/Mock Leather - Black [450/550]

Arno and Arno Deluxe feature perforated leather upholstery panels, one in the seat and one in the back. This allows trapped air to escape from the cushions.



INstock Arno Model



INs



Features:



A. Perforated leather inserts. B. Standard plastic arm. C. Flat, five star base with casters.

Additional Arno Models (normal lead time applies)



Starting At \$431





4003-SC Medium Back Conference Chair with self centering cylinder Starting At \$393

INstock Leather - Arno



Leather/Mock Leather - Black [450/550]

Tamiri

A complete line of executive, managerial, multi-task and sled base guest seating. Tilter models offer tilt lock and pneumatic seat height controls. Several models are available with wood arms and wood trimmed bases.

Ergonomic Features: A, B, C, M, N, S



INstock Tamiri Models





INs High Back Tilter - Shown in Leather/ Mock Leather Black (450/550) 25W x 27D x 45H Price As Stocked \$620



INstock Low Back Tilter - Shown in Leather/ Mock Leather Black (450/550) 25W x 26.5D x 39H Price As Stocked \$541

Additional Tamiri Models (normal lead time applies)





4521-3 Medium Back Multi-Tilter with height adjustable arms (TD) Starting At \$743





4528-6 Low Back Task with height adjustable arms (TD) Starting At \$534




INstock Armchair - Shown in Leather/Mock Leather Black (450/550) 25W x 26.5D x 37H Price As Stocked \$486



4966-2 High Back Knee-Tilter with wood arms and base Starting At \$1019

Features:



A. Fixed height, impact and scuff resistant curved arms with perforated leather pads are standard. B. Perforated, breathable leather panels in the seat and back provide long-term comfort through better ventilation.

INstock Leather - Tamiri



Leather/Mock Leather - Black [450/550]

Arturo

Arturo's deluxe tilter models come standard with pneumatic seat height adjustment, infinite tilt lock and forward seat tilt. Executive Back model features extra height and a padded headrest for additional support.

Ergonomic Features: A, B, C, F, M, N, S



INstock Arturo Models



INst

3992

Additional Arturo Models (normal lead time applies)





A. Executive Headrest provides an additional 7 inches of head and neck support for executive applications. B. Overstuffed, upholstered arms - plush cushioning for extra comfort. C. Finely detailed stitching pattern - adds comfort and style.





3993 Low Back Tilter Starting At \$881

3994 Armchair Starting At \$845

INstock Leather - Arturo



Leather/Mock Leather - Black [450/550]

2811-4 Ergonomic Features: A, B, C, N 2811-8 Ergonomic Features: C, N Fully upholstered in fabric or leather, Kate is available with two different mechanisms, features pneumatic seat height adjustment and a beautiful, polished aluminum base with twin wheel hooded casters.



2811-4

2811LM-4 - Leather/Mock - Not shown Starting At......\$1248



2811LM-8 - Leather/Mock - Not shown Starting At...... \$1216 Features:



A. Fixed seat cushion sits perfectly within the curved frame for maximum comfort. **B.** Finely upholstered closed arm gently angles towards the user. **C.** Standard polished aluminum die-cast base with twin wheel hooded casters.



Troy

Ergonomic Features: A, B, C, M, N, S

Troy features luxurious, gathered Leather/Mock Leather upholstery. From executive suites to conference rooms, this versatile series provides style and comfort for a variety of settings.





Features:



A. Upholstered arms – plush cushioning for extra comfort. **B.** Finely detailed stitching pattern – adds comfort and style.



Ergonomic Features: A, B, C, M, N, S


Karizma's unique True Response[™] Support System adjusts automatically to follow the user's body movements. The backrest is attached with three elastomeric bushings located in the middle of the lumbar area. Designed by Zooey Chu.



2760-4LM



Features:



A. Polished aluminum back frame. **B.** Polished aluminum arms with self-skinned urethane armcaps. **C.** True Response[™] technology flexes with you as you move. **D.** Arched polished aluminum spider base. Available in Black as an option.

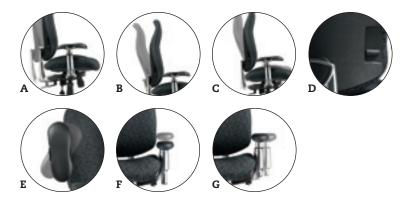


Shadow

Ergonomic Features: A, B, C, E, H, L, M, N, Q

Shadow's True Response[™] Support System was designed to encourage movement while automatically adjusting to your body's seated position. Designed by Zooey Chu.

Features:



A. Seat Depth - Attached with four rubberized bushings results in a new "floating" seat concept, encouraging proper posture and constant muscle contact. **B**. Back Movement - Backrest is attached with three rubberized bushings which allow the backrest to flex and move in any direction, adjusting automatically to the user's movements. **C**. Synchro-Tilter - When the user tilts back, the angle of the back and seat adjust at a two-to-one ratio. **D**. Lumbar Movement - The lumbar area of the backrest can be height adjusted up and down until support is centered in the right spot. **E**. Arm Rotation - The armcap swivels 30° left or right and positively locks into position. **F**. Arm Height - 4-inch vertical travel allows the arm to raise and lower to accommodate different users. **G**. Arm Width - Arms slide closer to and away from the seat to accommodate generous, average and slender users.





Triumph

Ergonomic Features: A, B, C, D, E, F, G, H, M, N, Q, S

Triumph offers active ergonomics in an Executive Task chair with lumbar support that adjusts both horizontally and vertically. Additional features include a seat depth adjustment to accommodate the length of your thighs. Designed by Zooey Chu.





Features:



A. Seat Slider (MD) - Sliding seat provides two inches of seat-depth adjustment with an easily accessible lever on left side of the chair. B. Standard Base - Base is polished die cast aluminum (B5) and complements the polished aluminum back trim. C. Adjustable Lumbar Support - The polished aluminum back trim is part of the adjustable lumbar support. The lumbar can be adjusted horizontally by turning the knob, and vertically by moving the slider up or down. It is the ultimate adjustment for exactly the right fit.

Priority

8490 & 8491 Ergonomic Features: A, B, C, J, M, N 8490-4 & 8491-4 Ergonomic Features: A, B, C, M, N, S Priority's slim, sleek profile incorporates a compressionmolded wood back that follows and supports the ergonomic contours of the spine. Models can be upholstered in leather, fabric or in any combination.



8490-4 High Back Tilter - Not shown	
23.5W x 23.5D x 46H	
Fabric Starting At \$940	
Leather/Mock Starting At \$1151	



8491-4 Medium Back Tilter - Not shown 23.5W x 23.5D x 37H Fabric Starting At**\$852** Leather/Mock Starting At**\$1037**

Features:



A. The arm design wraps around the back profile to accent the series' slim style and is available in chrome, black or tungsten finishes. **B.** Knee-tilt mechanism features a convenient, side tension adjustment and an independent multi-position tilt-lock. **C.** Injection molded glass filled nylon base. Polished aluminium die cast base is shown above. **D.** A complementary side and guest chair is available with a steel cantilevered base in chrome, black or tungsten finishes.



Ergonomic Features: A, B, C, M, N, S

3767 with optional aluminum base (ALU)


3767 - High Back Tilter with standard black base - Not shown Starting At.....\$1122



with optional wood capped base (B4M)

Auburn provides beautiful transitional styling and comfort. The unique arm frame is formed from cast aluminum for exceptional strength with armcaps finished in soft, self-skinned urethane (SSU) making the surface extremely durable to the touch. A polished aluminum arm frame and base are available as an option.

Features:



A. Tilting mechanism and standard Black base. **B.** Polished aluminum arm frame (Optional - Add \$238 list). **C.** Polished aluminum base (Optional - Add \$238 list). **D.** Wood capped steel base (Optional - Add \$300 list).

Beacon

3780, 3781, 3786 & 3787 Ergonomic Features: A, B, C, M, N, S 3785 & 3788 Ergonomic Features: M, N Beacon blends traditional lines to create exceptional contemporary beauty. The back has been designed with precise piping details and a rolled-top backrest. Decorative options include an aluminum base and nail head trim on the face of the arms.



3780 with optional aluminum spider base (B5)





with optional decorative nail head trim (NS)

 3788 - Armchair four legged base

 Not shown

 29.5W x 27D x 39H

 Fabric Starting At

 Leather/Mock Starting At

 \$1399

Features:



A. Decorative nail head trim (NS) tacking on arm face (Optional - Add \$29 list).
B. Aluminum spider base - B5 (Optional - Add \$105 list).



Ergonomic Features: A, B, C, J, L, M, N

Flexar is designed with an executive style loop arm that pivots in three spots as the chair tilts. This articulating arm allows the chair back to recline more rapidly than the seat, so the operator's feet are not lifted off the floor while the chair is tilting.



3612LM-2

3612LM-2 High Back Synchro Knee-Tilter - Leather/Mock - Shown in Genuine Leather, Graphite (477) 25W x 25D x 44H Starting At \$1058

3612-2 High Back Synchro Knee-Tilter - Fabric - Not shown 25W x 25D x 44H Starting At..... \$913



3613LM-2 Medium Back Synchro Knee-Tilter - Leather/Mock - Shown in Genuine Leather, Graphite (477) 25W x 25D x 38H Starting At \$1029

3613-2 Medium Back Synchro Knee-Tilter - Fabric - Not shown 25W x 25D x 38H Starting At..... \$885 Features:



A. Sophisticated arm pivots at three points to allow smooth, synchronized seat and back movement. B. Base and frame are standard in a Tungsten colored finish (TUN).

Mirage

Ergonomic Features: A. B. C. M. N. S

Mirage is a stylish option for managerial and meeting room seating. Choose from two back heights, standard with both a polished aluminum loop arm and spider base.



2790LM-4 High Back Tilter - Leather/ Mock - Shown in Genuine Leather, Graphite (477) 26.5W x 26.5D x 42.5H Starting At \$900

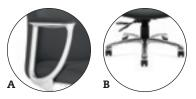
2790-4 High Back Tilter - Fabric Not shown 26.5W x 26.5D x 42.5H \$700 Starting At ...



2791LM-4 Medium Back Tilter - Leather/ Mock - Shown in Genuine Leather, Graphite (477) 26W x 25.5D x 36.5H Starting At \$850

2791-4 Medium Back Tilter - Fabric Not shown 26W x 25.5D x 36.5H Starting At... \$650

Features:



A. Polished aluminum loop arm. B. Arched polished aluminum spider base.

Proietto

Ergonomic Features: A, B, C, D, E, F, G, H, M, N, Q, S

This elegantly designed series features high and medium back task chairs as well as a complementary side chair. Sleek mechanisms and distinctive stitch details give Proietto its unique styling.



8601-1

8601-1 High Back Synchro-Tilter Shown in Maharam Shuttle, Rapid 25.5W x 28D x 40.5H \$830 Fabric Starting At .. Leather Starting At. \$1209

8601-1AL High Back Synchro-Tilter	
with optional Polished Aluminum/	
Chrome base and arms - Not shown	
25.5W x 28D x 40.5H	
Fabric Starting At \$980	
Leather Starting At \$1359	



8602-1

8602-1 Medium Back Synchro-Tilter Shown in Maharam Shuttle, Rapid 25.5W x 28D x 38H Fabric Starting At \$760 Leather Starting At. \$1085


8602-1AL Medium Back Synchro-Tilter with optional Polished Aluminum/ Chrome base and arms - Not shown 25.5W x 28D x 38H Fabric Starting At Leather Starting At... \$910 \$1235



8606

8606 Side Chair - Shown in Maharam Shuttle, Rapid 25.5W x 24.5D x 36H Fabric Starting At . \$600 Leather Starting At. \$871

8606CH Side Chair with optional Chrome frame - Not shown 25.5W x 24.5D x 36H Fabric Starting At \$665 Leather Starting At. \$936 Features:



A. Sleek Italian synchro mechanism. B. Polished Aluminum/chrome (ALU) or Tungsten (TU) base and arms for task models (Optional - Add \$150 list). Side chair available with Chrome (CH) frame (Optional - Add \$65 list).

M9

Ergonomic Features: A. B. C. L. M. N



8635 with optional polished aluminum base (ALU)

8635 (ALU) High Back Synchro-Tilter with Polished Aluminum base Shown in DesignTex Well Rounded, Fog (WR57) 28W x 28D x 46H Fabric Starting At Leather Starting At... \$1225 \$1442

8635 High I	Back	Synchro-Tilter
Not chown		

JC 3110 W 11		
W x 28D x 46H	H	
bric Starting A	\t	\$1075
ather Starting	At	\$1292



8636 (ALU) Medium Back Synchro-Tilter with Polished Aluminum base Shown in DesignTex Well Rounded, Fog (WR57) 28W x 28D x 38.5H Fabric Starting At ... Leather Starting At. \$1120 \$1336

8638 Medium Back Synchro	-Tilter
Not shown	
28W x 28D x 38.5H	
Fabric Starting At	\$970
Leather Starting At	\$1186

8

M9 seating was developed and engineered for moderate to high task usage. The series includes a high back task with adjustable headrest, a mid back task chair and side chair.




with optional polished chrome base (CH)

8637 (CH) Side Chair with	Chrome
frame - Shown in DesignT	ex Well
Rounded, Fog (WR57)	
22.5W x 27.5D x 38H	
Fabric Starting At	\$640
Leather Starting At	\$856

8637 Side Chair - Not shown	
22.5W x 27.5D x 38H	
Fabric Starting At	\$575
Leather Starting At	\$791

Features:



A. Height adjustable arms. B. Built-in seat slider mechanism.

Enterprise

Enterprise's gently sculpted seat and back cushions provide comfortable lateral and lumbar support. With your choice of six mechanisms on ergonomic models, Enterprise can accommodate a complete range of tasks in any work environment.

4560 & 4561 Ergonomic Features: A, B, C, M, N, S



INstock Enterprise Models



INstock High Back Tilter - Shown in Sprinkle, Cabernet (S101) 24.5W x 27D x 45H Price As Stocked \$445



INstock Low Back Tilter - Shown in Sprinkle, Cabernet (S101) 24.5W x 26.5D x 39H Price As Stocked \$424



INstock Armchair - Shown in Sprinkle, Black (S110) 24.5W x 26.5D x 37H Price As Stocked \$424

Features:



A. Stylish molded black polyurethane curved arms **B.** Gently sculpted back and seat provide lateral and lumbar support.

INstock Fabrics - Enterprise



Sprinkle - Cabernet [S101], Sapphire [S106], Black [S110], Graphite [S111]. 4565 stocked in Black [S110] only.















4561 shown in Sprinkle, Graphite (S111)

4560 shown in

Sprinkle, Sapphire (S106)

4560 shown in Sprinkle, Black (S110)

4561 shown in Sprinkle, Graphite (S111) Sprinkle, Sapphire (S106)

4561 shown in Sprinkle, Black (S110)



Synopsis

A family of products with exceptional value and a transitional design defines Synopsis. Features include a compound curved back for maximum comfort and double stitch detailing which highlights the upholstery. Designed by Zooey Chu.

5090-4 & 5091-4 Ergonomic Features: A, B, C, M, N, S



INstock Synopsis Models



INstock Solution Content of the second secon





Urban, Granite Rock (UR20)

5091-4 shown in Urban, Black Coal (UR22)



Features:



A. Tilters and armchair feature modern appearing fixed fiberglass reinforced nylon arms with rubberized self skinned urethane arm pads. B. Compound curved back.

INstock Fabrics - Synopsis



Urban - Beach Day [UR15], Granite Rock [UR20], Black Coal [UR22]

5090-4 shown in Urban, Granite Rock (UR20)



56 | Globaltotaloffice.com

Synopsis

Choose from two back heights and either a Multi-Tilter or Tilter mechanism. Synopsis is available in a variety of textiles including fabric, vinyl and leather.

5080-3 & 5081-3 Ergonomic Features: A, B, C, D, E, F, G, H, M, N, Q, S



INstock Synopsis Models



INstock 5080-3 High Back Multi-Tilter with height & width adjustable arms (3B) - Fabric Shown in Urban, Beach Day (UR15) 24W x 25D x 46H \$774 Price As Stocked

5080LM-3 High Back Multi-Tilter Leather/Mock - Not shown Starting At \$946





5080-3 shown in 5080-3 shown in Urban, Granite Rock (UR20) Urban, Black Coal (UR22)

5081LM-3 Medium Back Multi-Tilter Leather/Mock - Not shown Starting At.

5081-3 shown in

Urban, Granite Rock (UR20)

Price As Stocked

5081-3

INstoc

3 Solaria and width adjustable arms (3B) Shown in Urban, Beach Day (UR15) 24W x 25D x 42H



5081-3 shown in Urban, Black Coal (UR22)

\$700

\$850

Features:



A. Multi-tilters feature 3B arms with height adjustment. B. Multi-tilters feature 3B arms with width adjustment. C. Multi-tilters feature a decorative shroud, which covers the height adjustable ratchet back. D. Compound curved back.

INstock Fabrics - Synopsis



Urban - Beach Day [UR15], Granite Rock [UR20], Black Coal [UR22]

Supra

Value, style and comfort all in one series. Supra is defined by superior practicality in so many office applications. The popular choice for management, meeting room and guest seating. Designed by Zooey Chu.

5330-4 & 5331-4 Ergonomic Features: A, B, C, M, N, S 5332 Ergonomic Features: M, N



INstock Supra Models



INstock 3 5330-4 High Back Tilter - Fabric Shown in Sprinkle, Sapphire (S106) 26W x 27D x 42H Price As Stocked \$466

5330L-4 High Back Tilter - Leather Not shown Starting At \$854




INstock 3f 5331-4 Medium Back Tilter - Fabric Shown in Sprinkle, Sapphire (S106) 26W x 26D x 39H Price As Stocked \$435

5331L-4 Medium Back Tilter - Leather Not shown Starting At \$762



5331-4 shown in





Features:



A. Protective outer back is made from impact resistant polypropylene for additional durability. B. Sculpted armcap made from durable self-skinned urethane. C. Tungsten (TUN) finish steel base is optional. **D.** 5332C Armchair features four legged base on casters.

INstock Fabrics - Supra



Sprinkle - Sapphire [S106], Black [S110], Graphite [S111]

5330-4 shown in Sprinkle, Black (S110)

Sprinkle, Graphite (S111)

58 | Globaltotaloffice.com

5330-4 shown in

Sprinkle, Black (S110)

Sprinkle, Graphite (S111)

5332 shown in Sprinkle, Black (S110)

5332 shown in Sprinkle, Graphite (S111)

\$362

\$683

Supra X is the perfect complement of affordable ergonomic task seating designed for contemporary appearance and comfort. Designed by Zooey Chu.

Ergonomic Features: A, B, C, E, G, H, M, N, S



INstock Supra X Model

Additional Supra X Model Features: (normal lead time applies)



5336-

INstock 336-34 Medium Back Multi-Tilter with height adjustable arms (SC) - Fabric Shown in Sprinkle, Sapphire (S106) 25.5W x 23D x 38.5H Price As Stocked \$594





5336-3 shown in Sprinkle, Black (S110)

5336-3 shown in Sprinkle, Graphite (S111)





A. Lumbar Support - Adjustable levers on the back of each model. **B.** Standard Arm - Adjustable height, forward swept arms with kidney shaped urethane armcaps (SC). **C.** Tungsten Base (UT) - Five legged arched metal base in Tungsten finish. **D.** Base and Casters - The base is made from reinforced Nylon with standard carpet caster. **E.** Seat and Backrest - Features a compound curved shape which provides wrap around for greater comfort. **F.** Auto Back Angle - The back articulates on a concealed hinge mechanism. This allows the back to match the user's seating position.

INstock Fabrics - Supra X



Sprinkle - Sapphire [S106], Black [S110], Graphite [S111]

G20



G20 - the highest quality office seating created to bring harmony to form and function. G20 is a synchronized tilter that adjusts to body weight automatically. Sweeping cast aluminum lines complete the sharp and polished profile.



Check for availability in your region



6007



6007 (back view)



6007 (front view)



6007 (side view)







Synchro Tilt and Tension Control



Seat Height Adjustment



60 | Globaltotaloffice.com

Loover

Automatically the right tilt-tension for every user! The wire mesh and synchronized mechanism incorporates the next generation of intuitive ergonomics. Loover senses the user's weight and automatically adjusts the tension of the tilting action to accommodate each user.





2661-8

INstock 3f 2661-8 High Back Weight Sensing Synchro-Tilter - Fabric - Shown in Vue Mesh, VU19 and Urban, Beach Day (UR15) 25.5W x 25D x 42H \$695 Price As Stocked .

2661L-8 High Back Weight Sensing Synchro-Tilter - Leather - Not show Starting At \$899





2661-8 shown in Urban Granite Rock (UR20)

2661-8 shown in Urban Black Coal (UR22)



INstock 30 2662-8 Medium Back Weight Sensing Synchro-Tilter - Fabric - Shown in Vue Mesh, VU19 and Urban, Beach Day (UR15) 25.5W x 25D x 39H Price As Stocked . \$665

2662-8

Urban Granite

Rock (UR20)

2662L-8 Medium Back Weight Sensing Synchro-Tilter - Leather - Not shown Starting At \$866



2662-8 shown in Urban Black Coal (UR22)

Additional Mesh Colors (normal lead time applies)













VU10 Sandy Beach

VU11 Desert Sand

VU12

VU13 Orange Sunset Chocolate Fountain

VU14 Arctic Blue



VU15 Quarry Grey

INstock Fabrics - Loover

UR15



UR20

Urban - Beach Day [UR15], Granite Rock [UR20], Black Coal [UR22]





UR22

VU17 Ivy Moss



VU19 Coal Black

Red Rose

Designed to do it all, Roma is the perfect 'everywhere' chair. Four back styles. Two arm options. A nesting guest chair. And your choice of fabric, vinyl or leather seat upholstery.

Ergonomic Features: A, B, C, H, M, N



INstock Roma Model



1900


INstock Show The Advance of the Adva

INstock Fabric - Roma



Urban - Black Coal [UR22]







A. Breathable mesh back provides excellent comfort and support. B. Armcaps feature a durable, self-skinned urethane (SSU) pad. C. Optional RA adjustable height arms available on fixed arm models (add \$54 list) D. Pneumatic seat height adjustment features Global's Soft Descent technology. E. Back tilt locking mechanism. F. Aluminum spider base - B5 (Optional - Add \$105 list). G. Flex-Response Back Support - The Polypropylene Medium Back and the Upholstered Medium Back feature a flexible back construction that provides support, proper spinal alignment and comfort when moving or reaching from a seated position.

Choose from six great mesh colors to make Roma your own!

(normal lead time applies to all colors shown below except for Midnight Black (MB) with Urban Black Coal (UR22) seat)



Autumn Orange (AO) with Match Orange (MT23)



Summer Blue (SB) with Match Blue (MT25)

Spring Green (SG) with Match Green (MT27)



Fall Burgundy (FB) with Match Burgundy (MT29)



Midnight Black (MB) with Match Black (MT32)

Additional Roma Models (normal lead time applies)



1897 Honeycomb Medium Back with fixed arms - Fabric - Shown in Black Polypropylene Back and Momentum Epic, Pearl (EC80) 25.5W x 23.5D x 38H Starting At. \$612



1903 Upholstered Medium Back - Armless Price Starting At \$616



1901 Mesh Medium Back - Armless Fabric - Shown in Midnight Black (MB) Mesh Back and Momentum Epic, Pearl (EC80) 19.5W x 23.5D x 38H Starting At. \$573

1901L Mesh Medium Back - Armless Leather - Not shown Starting At..... \$793

1907 Polypropylene Medium Back with arms

Price Starting At **\$612**



1899 Mesh Medium Back Nesting Armchair - Fabric - Shown in Midnight Elack (MB) Mesh Back and Momentum Epic, Pearl (EC80) 25.5W x 23.5D x 38H Starting At.. \$495

1899L Mesh Medium Back Nesting



1908 Upholstered Medium Back with arms Price Starting At \$658



1898 Honeycomb Medium Back Nesting Armchair - Fabric - Not shown 25.5W x 23.5D x 38H Starting At \$495

1898L Honeycomb Medium Back Nesting Armchair - Leather - Not shown Starting At... \$795



Graphic

A contemporary task series with three distinctive back styles. Unique posture mechanism allows both the user and the chair back to pivot from the same point in a natural motion. Designed by Zooey Chu.

Ergonomic Features: A, B, C, H, M, N, Q



Additional Graphic Model

(normal lead time applies)

INstock Graphic Model



INstock



2738MB shown in Replay, Caramel (RP21)




2748

a 2738MB shown in Replay, Coal (RP34)

INstock Fabrics - Graphic

Replay - Caramel [RP21], Dove [RP33], Coal [RP34]



A. Chair back movement. **B.** Tilt-tension control. **C.** Armcaps slide forward and back. **D.** Arms move up and down and slide away from seat (WA) by up to 2" to accommodate larger users. **E.** Two position Tilt-lock adjustment. **F.** Optional Steel base, Tungsten Steel Finish.

Additional Graphic Back Styles

(normal lead time applies)





Fully Upholstered Back

Polyurethane Back

Beautiful mesh seating at an affordable price. The woven chair back 'breathes and gives' as the user leans into it, removing pressure points along the spine. The builtin lumbar support is flexible, reshaping to match and support the users' body profile.

Ergonomic Features: A, B, C, F, G, H. M, N, Q, S



Additional Weev Model

(normal lead time applies)

INstock Weev Model



2221-3

INstock 3221-3 Medium Back Multi-Tilter Shown in Urban, Beach Day (UR15) 25W x 24D x 39H Price As Stocked \$575



2220-3

Features:



A. Breathable mesh back with built-in lumbar support. B. Weightsensing synchro-til mechanism (available on certain models only).
 C. Aluminum spider base - B7A (Optional - Add \$133 list).





2221-3 shown in Urban, Granite Rock (UR20) 2221-3 shown in Urban Black Coal (UR22) INstock Fabrics - Weev

UR20

Urban - Beach Day [UR15], Granite Rock [UR20], Black Coal [UR22]

UR15

UR22

Tye

The Tye series offers tremendous value in air-flow mesh technology, as well as style with the standard black mesh/vinyl trim back design. Tye's family of options and comfort make it a continual favorite.

^{1950-4 &}amp; 1951-4 Ergonomic Features: A, C, E, H, M, N, S



INstock Tye Models



INstock Back Tilter with height adjustable figh Back Tilter with height adjustable (550) and Jenny, Ebony (IN02) 25W x 26D x 45.5H Price As Stocked \$565

Additional Tye Models (normal lead time applies)



Synchro Tilter Starting At \$

30



1951-4

INstock

Price As Stocked

Back 1951-1 Medium Back er Synchro Tilter \$679 Starting At \$657



Medium Back Tilter with height adjustable "T" arms (3N) - Shown in Black Mesh, (550) and Jenny, Ebony (JNO2) 25W x 26D x 41H

1952-6 Low Back Task Starting At \$468

\$541









Jenny - Ebony [JN02] Mock Leather - Black [550]

66 | Globaltotaloffice.com

Alero

Alero's fully upholstered or breathable mesh back and visually sculptured lumbar adjustment create the perfect blend of comfort and design.

Ergonomic Features: A, B, C, D, E, G, H, M, N, S



INstock Alero Model



INstock Medium Back Multi-Tilter with mesh back and height adjustable arms - Shown in Black Mesh and Jenny, Ebony (JN02) 25W x 24.5D x 40.5H \$686 Price As Stocked

Additional Alero Models (normal lead time applies)



3



Task



1966LM-4 High Back Tilter with headrest Starting At \$951



1961LM-3

Starting At.

Medium Back Multi-Tilter with mesh back and height adjustable arms - Shown in

Black Mesh and Leather, Black (450) 25W x 24.5D x 40.5H

Additional Alero Model


(normal lead time applies)



\$848

1967LM-4 Medium Back Tilter Starting At \$902

Features:



A. Headrest is height and angle adjustable to suit personal preferences. B. Lumbar can be moved up and down and in and out for a personal fit. C. Fiberglass reinforced nylon frame is very durable. D. Mesh back is made from elasticized, breathable mesh material that allows air transfer and provides comfortable support. **E.** Arms are height adjustable and feature a "sliding armcap" that can be moved to provide better support (GL). F. Polished aluminum base is optional.







1961-3 Jenny - Ebony [JN02] 1961LM-3 Leather/Mock Leather - Black [450/550]

Seating | 67

Ergonomic Features: A, B, C, D, E, H, J, L, M, N, Q, R, U



6671-2


6671-2 High Back Synchro Knee-Tilter with mesh back - Shown in Vue Coal Mesh, Black (VU19) 25.5W x 25D x 41.5H Fabric Price Starting At \$1195

6670-2 High Back Synchro Knee-Tilter with polypropylene back - Not shown 25.5W x 25D x 41.5H Fabric Price Starting At...... **\$1095**

Early 2013 release. Check for availability in your local region

Arti's high-tech design provides enhanced back support and allows the spine to move and flex freely. The chair back articulates like a human spine allowing the chair back to reshape itself and mimic the user's profile automatically responding to body movements and sitting positions. Designed by Zooey Chu.

Features:



A. Aluminum Spider Base. B. Ribbed back support. C. Height adjustable arms. D. Breathable Vue mesh back.

Additional Mesh Colors (normal lead time applies)



Ride

Ergonomic Features: A. B. C. E. H. J. L. M. O



2601-1

2601-1 High Back Synchro Knee-Tilter with plastic back and Tungsten frame Shown in Silhouette, Charcoal (SI.30) 26.5W x 25D x 41H Fabric Starting At ... \$1224 Leather Starting At. \$1423



6673-2 High Back Synchro Knee-Tilter

\$1145

with upholstered back - Not shown 25.5W x 25D x 41.5H


Fabric Price Starting At..

2621-1 High Back Synchro Knee-Tilter with Vue Coal Black (VU19) mesh back and Tungsten frame

Shown in Silhouette, Charcoal (SL30) 26.5W x 25D x 41H Fabric Starting At Leather Starting At.. \$1335 \$1535

It is the award-winning 'ride' that will first impress you, with its smooth synchronous tilting action that maintains constant contact and support for your body in all postures.

Features:



A. Arm Pivot & Lock. B. Arm Width Adjustment. C. Arm Depth Adjustment. D. Arm Height Adjustment. E. New synchro knee-tilter mechanism is easier to operate. F. Lumbar adjustment on upholstered models. G. Lumbar adjustment on mesh back models.



BEST OF CANADA L DEBIES COMPETITION Aspen

Aspen's unique form-fitting back profile is the result of years of extensive design and testing to determine the optimum support for the widest possible range of users and body types.

Ergonomic Features: A, B, C, D, E, F, G, H, M, N, S



INstock Aspen Models



2851-3

INst 2851-3 High Back Multi-Tilter with Height Adjustable Arms (AS) - Fabric - Shown in Jenny, Charcoal (JN11) 25W x 24D x 41H \$878 Price As Stocked

2851LM-3 High Back Multi-Tilter with Height

Additional Aspen Models (normal lead time applies)

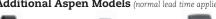






INstock 3^e 2852-3 Medium Back Multi-Tilter with Height Adjustable Arms (AS) - Fabric - Shown in Jenny, Charcoal (JN11) 25W x 24D x 37H \$853 Price As Stocked

2852LM-3 Medium Back Multi-Tilter with Height





2858-6 Medium Back


Drafting Chair

Starting At \$853



2852-6SC Medium Back Conference Chair Starting At \$783

Features:



A. Arms feature a sliding armcap to provide support for all body sizes and proportions. **B.** Height adjustable spring balanced arms feature a generously proportioned and comfortable urethane armcap. C. Width adjustable arms adjust in and out to accommodate a wide range of users and working styles. **D**. Back height adjustment enables the user to position the lumbar support to their personal preference. **E**. A height adjustable headrest is standard on the Executive Back models. F. Optional Polished Aluminum Base and Chrome Arm Stem (B5).

INstock Fabric - Aspen



Jenny - Charcoal [JN11]

2850-3 Executive Back Multi-Tilter with aluminum base Starting At \$1116

2850-3 Executive Back Multi-Tilter with black base Starting At **\$983**

Seating | 69

ObusForme

4430 & 4432 Ergonomic Features: A, B, C, D, E, F, G, H, M, N, Q, S 4470 Ergonomic Features: A, B, C, D, G, H, J, M, N, Q









4442

4444 Medium Back Operator with adjustable arms (G3) and extra wide seat and back - Not shown 26W x 24D x 44H Starting At

Ergonomics is the study that addresses the interaction between humans and their activities. ObusForme is an example of successful ergonomics, providing exceptional chiropractic support in the workplace.

Features:



A. OJ (WA) Arm. **B.** TD (WA) Arm. **C.** Seat Slider - Multi-depth mechanism (seat slider) is standard on multi-tilter models. **D.** Vari-Width (WA) Arms - Standard with height and height/ tilt adjustable arms. Slide in and out, adding up to 2" of extra room on each side and lock at the most comfortable position.

ObusForme Comfort

Ergonomic Features: A, B, C, E, F, H, M, N, S



1240-3

1240LM-3 High Back Multi-Tilter Leather/Mock - Not shown Starting At.....\$1184



1241LM-2 Medium Back Multi-Tilter Leather/Mock - Not shown Starting At......\$1157





Features:



A. Width adjustable arms can accommodate a wide range of users and working styles.
B. Slide armcap forward or backward to desired position. Armcap rotates 30° to provide more effective support for keyboarding.
G. Arms are height adjustable for effective arm support. D. A sliding seat depth adjustment is featured on Knee-Tilters and Multi-Tilters.

ObusForme Executive

Ergonomic Features: A, B, C, D, J, M, N

ObusForme Executive features the same design technology of the successful ObusForme series, while offering leather upholstery in two distinctive stitch patterns.





 Low Back Knee-Tilter

 Shown in Leather/Mock Leather, Black (450/550)
 26W x 25.5D x 42.5H

 Fabric Starting At
 \$1816

 Leather Starting At
 \$2167



4640

Features:






A. Optional Aluminum polished base with protective end caps adds an elegant distinction to your seating. **B.** Optional "95" Boomerang shaped arm is a height adjustable arm featuring soft touch, durable self-skinned urethane armcaps. **C.** Headrest on model 4640 provides extra neck support that can be positioned for the individual user. **D.** The shrouded mechanism, fully upholstered back and self-skinned urethane back upright add character and style.

Obus UltraForme

Ergonomic Features: A, B, C, D, E, F, G, H, M, N, Q, S

A Synchronized Glider mechanism incorporates the benefits of many chair features into one. Feet can stay flat on the floor while tilting, which relieves pressure under the thighs and encourages good blood flow.

Features:



 A. Back Angle Adjustment B. Tilt-Lock Control C. Seat Depth Adjustment D. Back Height Adjustment E. Multi-Tilt Control F. Arm Width Adjustment G. Armcap Depth Adjustment H. Height Adjustable Arms (G1)





5440-3 High Back Multi-Tilter with height/width adjustable arms (G1) - Fabric - Shown in Identity, Poppy (ID0S) 25.5W x 26D x 50.5H

25.5W x 26D x 50.5H Starting At..... **\$1290**



5441LM-3 Medium Back Multi-Tilter with height/width adjustable arms (G1) - Leather - Not shown Starting At......\$1511 2050-3 & 2051-3 Ergonomic Features: A, B, C, E, F, H, M, N, S 2050-4 & 2051-4 Ergonomic Features: A, B, C, E, H, M, N, S





2050-3

2050L-3 High Back Multi-Tilter -Leather - Not shown Starting At.....\$1071

2051L-4 Low Back Tilter - Leather Not shown Starting At.....\$831

24 Hour Seating (24h

Global offers multiple intensive-use / heavy-duty seating series. Saxon, Dexter/Dexter Plus and Stamina + are rated for 24/7 and 350 lb loads. The Robust series is rated for 24/7 and 500 lb loads.



2512-3

Saxon High Back Heavy Duty Titler - Fabric Shown in Terranova, Bluebird (TE52/BR52) 27.5W x 25D x 39.5H Starting At **\$1173**







 Robust Medium Back Heavy Duty

 Multi-Tilter - Shown in Silhouette,

 Indigo (SL22)

 29W x 26.5D x 42.5H

 Fabric Starting At

 Fabric Starting At

 Leather/Mock Starting At

Azeo provides adjustable and flexible "active" lumbar support. It can be adjusted to provide a varied intensity of lumbar support and will flex in response to the user's body movements and requirements. Designed by Zooey Chu.

Features:



A. Extended Backrest: Provides additional neck and shoulder support (available on certain models). **B.** Lumbar Support: Flexes with the user's body movement, conforming to body shape. Lumbar tension is adjustable. **C.** Height Adjustable Arms: Adjust up to 4" to help alleviate arm and wrist discomfort. **D.** Molded Base: Provides exceptional strength and stability. Carpet casters are standard. Hard surface casters and glides are optional.

Azeo GT

Coordinate your office: Charcoal and Tungsten finishes match Global's table legs, filing and panel frame finishes. Add \$264 to each Azeo model.





Mallorca

Mallorca features thickly padded seat upholstery and a pronounced, built-in lumbar support for extra lower back support.



Ergonomic Features: A, B, C, D, E, F, G, H, M, N, Q, S

INstock Mallorca Models



INstock High Back Multi-Tilter with Height Adjustable Arms (3P) - Shown in Pebbles, Asphalt (PB09) 25W x 26D x 41.5h \$826 Price As Stocked



INstock Medium Back Multi-Tilter with Height Adjustable Arms (3P) - Shown in Pebbles, Asphalt (PB09) 25W x 26D x 37.5H \$774 Price As Stocked .

Features:



A. Multi-depth mechanism (MD) standard on select models. B. Vari-width arms (WA). C. Height adjustable urethane waterfall edge arms (3P). D. Contoured and tapered back.

Additional Mallorca Models (normal lead time applies)



2780-2 High Back

Starting At **\$932**

Knee-Tilter



2780-4 High Back Tilter Starting At \$742



Tilter

2786-4 High Back Heavy Duty Tilter Starting At \$766 2781-4 Medium Back Starting At \$689





2788-6 Low Back Drafting Task Chair Starting At \$842

INstock Fabric - Mallorca



Pebbles - Asphalt [PB09]

Malaga

Malaga is the ideal seating choice for office environments where one chair series must accommodate a broad range of work activities. With 22 models to select from, Malaga is a proven best seller.

Ergonomic Features: A, B, C, D, E, F, G, H, M, N, Q, S



Features:


INstock Malaga Models



3140-3 INstock



INstock CAR Autit-Tilter with height adjustable arms (TD) - Shown in Sprinkle, Black (S110) 26W x 24D x 37H Price As Stocked \$848



A. Upholstered Back - Standard. **B.** Optional Polypropylene back shroud (PSB) - No additional charge. **C.** Standard Urethane Arms (TD) - Black urethane, adjustable height, teardrop arms. **D.** Adjustable Seat Depth (MD) - Standard on all multi-tilter models to allow seat to move forward and backward 2". **E.** Ratchet Back - Ratchet back provides a smooth 2.5" height adjustment to effortless adjustability on most models. **F.** Synchro-Tilt (on some models) - Back and seat move in a two-to-one ratio. Can be locked with tilt lock control. Tilt tension control.




3140-3 shown in Sprinkle, Graphite (S111)



3141-3 shown in Sprinkle, Graphite (S111)

INstock Fabrics - Malaga



Sprinkle - Black [S110], Graphite [S111].



Additional Malaga Models (normal lead time applies)



3141-4

 3141-4 Low Back Tilter with height adjustable teardrop arms - Shown in Drama, Grey (D801)

 26W x 27D x 36H

 Starting At

 \$764

3140-4 High Back Tilter with height adjustable teardrop arms - Not shown 26W x 28D x 38H Starting At......**\$845**



3147-5

 3141-5 Low Back Operator with height

 adjustable teardrop arms - Not shown

 26W x 25D x 36H

 Starting At



 3148-6 Drafting Chair with height

 adjustable teardrop arms - Shown in

 Drama, Grey (D801)

 26W x 27D x 46H

 Starting At

3149-6 Drafting Chair - Armless - Not shown 20W x 27D x 46H Starting At......**\$796**



3142 Armchair - Shown in Drama, Grey (D801) 26W x 26D x 37H Starting At......**\$722**

3143 Side Chair - Armless - Not shown 20W x 26D x 37H Starting At.....**\$578**

Granada

Granada is designed with contoured seats and front waterfall edges. Features include lumbar back height and an infinite back angle adjustment. Granada offers 16 optional arms, many of which are adjustable in height, width or angle.

Ergonomic Features: A, B, C, D, E, F, G, H, M, N, Q, S



INstock Granada Models



INstock Low Back Multi-Tilter with height adjustable "T" arms (3N) - Shown in Sprinkle, Cabernet (S101) 26W x 22.5D x 40H Price As Stocked \$660




INstock High Back Multi-Tilter with height adjustable "T" arms (3N) - Shown in Sprinkle, Cabernet (S101) 26W x 23D x 43H Price As Stocked \$741

Features:



A. Seat Slider (MD) - Adjustable seat depth is standard on multi-tilter models allowing the users to change the seat depth to accommodate the length of their thighs. B. Height Adjustable Arms - Standard on all Granada chairs with "T" arms (3N). C. Contoured Seat - All Granada models feature contoured seats with waterfall edges. D. Ratchet Back Adjustment - Several models feature the added ease of a ratchet back height adjustment.

INstock Fabrics - Granada











Sprinkle, Graphite (S111)





3217 shown in Sprinkle, Graphite (S111)

Sprinkle, Sapphire (S106)

Sprinkle, Black (S110)

Granada Deluxe

The popular features of Granada combined with a more contoured shape, slightly larger seat and back, heavily padded cushions and a modern arm pad design.

1170-2, 1170LM-2, 1171-2 & 1171LM-2 Ergonomic Features: A, C, E, H, M, N, S 1170-3, 1170LM-3, 1171-3 & 1171LM-3 Ergonomic Features: A, B, C, E, F, H, M, N, S



Features:



1170LM-2

TS1170-3 High Back Heavy Duty Multi-Tilter - Fabric - Not shown 26W x 23.5D x 45H Price Starting At.....\$891



A. Width adjustable "T" arms with soft touch self-skinned urethane armcap (3B). **B.** Height adjustable "T" arms are standard on task seating for effective arm support. **C.** Height adjustable back/lumbar support. **D.** Adjustable seat depth is standard on multi-tilter models and optional on knee-tilters. **E.** All Granada Deluxe models feature contoured seats with waterfall edges. **F.** Schukra lumbar support is adjustable in and out horizontally to suit users needs and comfort requirements. **G.** Leather and Vinyl models feature additional stitch details. **H.** Optional Polished Aluminum (ALU) base with Black end guards.

Truform & Truform TS

Truform is available with a wide range of mechanisms including: synchro-tilters, knee-tilters, multi-tilters, tilters, operators and task chairs, plus drafting stools (with task mechanisms) and multi-tilters for heavy duty applications (TS models).

Truform Ergonomic Features: A, B, C, D, F, G, H, M, N, Q, S Truform TS Ergonomic Features: A, B, C, J, M, N



INstock Truform Models



INsto High Back Multi-Tilter with SC arm and B5 Black base - Shown in Jenny, Ebony (JN02) 26W x 25D x 42H

\$621



Price As Stocked

Jenny, Slate (JN03)



INstock Medium Back Multi-Tilter with SC arm and B5 Black base - Shown in Jenny, Ebony (JN02) 26W x 25D x 38.5H \$595



TS5450-3 INstock

High Back Multi-Tilter with SC arm and B5 Black base - Heavy Duty Shown in Jenny, Ebony (JN02) 26W x 25D x 42H \$728 Price As Stocked



INstock 3f Medium Back Multi-Tilter with SC arm and B5 Black base - Heavy Duty Shown in Jenny, Ebony (JN02) 26W x 25D x 38.5H \$702 Price As Stocked .



INstock Fabrics Truform & Truform TS



TS5451-3 shown in Jenny, Slate (JN03)

Jenny - Ebony [JN02], Slate [JN03]

5451-3

5451-3 shown in

Jenny, Slate (JN03)

Price As Stocked







Additional Truform Models (normal lead time applies)



INstock Oracling Stool with SC arm and BS Base - Shown in Jenny, Ebony (IN02) 20W x 25D x 47H Price As Stocked \$864





 Features:

С





A. Ratchet back - Allows the seat back height and lumbar support to be effortlessly adjusted. Standard on all models except those with task mechanisms. B. Side activated seat sliders - A convenient side lever configures the seat depth to suit the length of your legs.
C. Height adjustable arms - Arms can be raised or lowered at the touch of a button. Additional arm options are available. Please consult the Global List Price Book. D. Width adjustable arms - WA arm width adjustment provides up to 2" of arm width adjustment on each side of seat.



S5458-6 shown in Jenny, Slate (JN03)



Goal

Goal is ergonomically and economically engineered for maximum comfort with multiple features typically found on more expensive seating.

²²³⁷⁻³ Ergonomic Features: A, B, C, D, F, G, H, N, S 2237-5 Ergonomic Features: C, D, F, G, H, N 2237-6 & 2239-6 Ergonomic Features: C, D, E, H, N 2236-6 Ergonomic Features: C, D, E, N



Shown left to right: 2237-6 Low Back Task Chair shown in Momentum Axis, Noir (AX27), 2236-6 Armless Drafting Chair in Urban, Black Coal (UR22) and 2237-5 Low Back Operator in Momentum Axis, Noir (AX27).

INstock Goal Models



INstock



INstock 30



Features:



A. Standard Height Adjustable Arms (3N) - Urethane, height adjustable curved arms. **B.** Width Adjustable Arms (WA) - Width adjustable arm option for an extra 4" overall seat width.









2237-5 shown in Pebbles, Stone

(PB04)




Pebbles, Ocean

(PB08)





INstock Fabrics - Goal



Pebbles - Stone [PB04], Rhapsody [PB07], Ocean [PB08], Asphalt [PB09].

Pebbles, Stone (PB04)

(PB08)

INstock Goal Models



INstock Low Back Task - Armless - Shown in Pebbles, Rhapsody (PB07) 20.5W x 24.5D x 39H \$247 Price As Stocked ..



INstock 3 Low Back Task with height adjustable "T" arms (3N) - Shown in Pebbles, Rhapsody (PB07) 25W x 24.5D x 39H Price As Stocked \$321



INstock Low Back Task Drafting - Armless Shown in Pebbles, Rhapsody (PB07) 20.5W x 24.5D x 48H \$367 Price As Stocked .







Low Back Tilter - Shown in Crescent, Ruby (709) 25W x 25D x 36.5H \$424 Starting At.



(PB04)



2239-6 shown in Pebbles, Asphalt (PB09)



shown in Pebbles, Stone (PB04)

Graham features a multi-curved back with an impact resistant outer

2237

(PB08)

2237-6 shown in Pebbles, Asphalt -6 shown in Pebbles, Ocean

(PB09)

2236-6 shown in Pebbles, Stone (PB04)



Pebbles, Asphalt (PB09)

Graham

Ergonomic Features: A, B, C, D, G, H, M, N, S

(PB08)



3144 INstock

3DAY Low Back Ergo-Tilter with height adjustable "T" arms (3N) - Shown in Pebbles, Rhapsody (PB07) 25W x 26D x 37.5H Price As Stocked \$490



Pebbles, Stone


(PB04)



3144 shown in Pebbles, Asphalt (PB09)


Features:

back shell.



A. Graham features an impact resistant outer back shell in Black. B. (3N) height adjustable curved T-arm is standard.

INstock Fabrics - Graham



Pebbles - Stone [PB04], Rhapsody [PB07], Asphalt [PB09].



Stool Kit with 6" extension tube Kit contains Black four-spoked footrest with chrome outer ring, extension tube and Black 26.5" chair base. Casters not included. \$249

2243 INstock Stool Kit with 10" gas cylinder Kit contains Black four-spoked footrest with chrome outer ring, 10" pneumatic gas cylinder and Black 26.5" chair base. Casters not included.

\$387



2236-6 shown in

Pebbles, Ocean

(PB08)

Additional Goal Models (normal lead time applies)

Drafting Stool Kits

Seating | 81





The broad appeal of the Citi series rests with its contemporary style and scale, unlimited flexibility and great value. Choose from individual models, modular components and tables, and then further customize in fabric, vinyl or leather.



INstock Citi Models



INstock Lounge Chair - Shown in Leather/ Mock Leather, Black (450/550) 30W x 31D x 30H Price As Stocked \$932

INstock Leather/finish - Citi



Leather - Black (450/550) Tungsten (TUN) Legs



 INstock

 Two Seat Sofa - Shown in Leather/ Mock Leather, Black (450/550)

 So.SW x 31D x 30H

 Price As Stocked



End Table with Laminate Top Shown in Black Laminate 20W x 24D x 20H Price As Stocked**\$508**







Citi Modular (normal lead time applies)







Black (BK) Legs Chrome (CHR) Legs

Wood Legs Multiple finishes



A

B

7893 Two Seat Bench Shown in Leather/Mock Leather (450/550) 21.5W x 43D x 17H Starting At......**\$716**

C

D

 7891L-RC Three Seat Sofa with Left

 Arm - Right Connector - Shown in

 Leather/Mock Leather (450/550)

 77W x 31D x 30.75H

 Starting At
 \$2112

E

7891R Three Seat Sofa with Right Arm - Left Side Open - Shown in Leather/Mock Leather (450/550) 70W x 31D x 30.75H Starting At.....**\$1753** Orion

The clean, transitional Orion lounge collection provides a touch of sophistication with wood veneer arm caps and matching legs.



8481

8481 Lounge Chair - Wood Armcaps
Shown in Allante Vinyl, Beach Wood
(A23E) with Walnut armcaps and legs
29W x 31D x 34.5H
Fabric Starting At \$1030
Leather Starting At \$1945

8481U Lounge Chair - Upholstered	
Armcaps - Not shown	
29W x 31D x 34.5H	
Fabric Starting At \$1030	
Leather Starting At \$1945	



\$1348

8482

8482 Two-Seat Sofa - Wood Armcaps Shown in Allante Vinyl, Beach Wood (A23E) with Walnut armcaps and legs 50W x 31D x 34.5H


Fabric Starting At Leather Starting At... \$2926 8482U Two-Seat Sofa - Upholstered

Armcaps - Not shown 50W x 31D x 34.5H Fabric Starting At...... Leather Starting At..... \$1348 \$2926 8483 Three-Seat Sofa - Wood Armcaps Not shown 71W x 31D x 34.5H

Fabric Starting At \$1704 Leather Starting At. \$4162

8483U Three-Seat Sofa Upholstered Armcaps - Not shown 71W x 31D x 34.5H Fabric Starting At \$1704 Leather Starting At. \$4162

Features:



A. Optional tablet arm is available in all standard Global laminates. Please specify L-TBL or R-TBL and add \$246. B. Optional upholstered arm models available. C. Optional casters available.

Sirena

Fixed cushions and a webbed suspension provide extra support and durability. An attractive black foot provides added stability and a slightly elevated look. Available in leather or leather/mock leather combination or fabric. Classic styling scaled for today's office environment. Customize with optional two-toned upholstery, swivel tablets or casters.



3371

3371 Lounge Chair - Fabric - Shown in Cumulus, Sepia (CU81) 30.5W x 29.5D x 28.5H Starting At \$1064

3371LM Lounge Chair - Leather - Not shown \$1442 Starting At



3371LF

3371LF Lounge Chair Leather/Fabric Shown 3371LF Lounge Chair Leather/Fabric S in Cumulus, Sepia (CU81) and Leather, Graphite (577) 30.5W x 29.5D x 28.5H Leather/Fabric Starting At..... **\$1396**

3371CLF Lounge Chair Leather/Fabric with Casters - Not shown 30.5W x 29.5D x 28.5H Leather/Fabric Starting At..... **\$1481**




33711.FRTM

3371LFRTM Right Tablet Chair Leather/Fabric with MDF Tablet - Shown in Cumulus, Sepia (CU81) and Leather, Graphite (577) with White MDF Tablet 32.5W x 29.5D x 28.5H

Leather/Fabric Starting At..... \$2094

3371CLFRTM Lounge Chair Leather/Fabric with MDF Tablet and Casters - Not shown 32.5W x 29.5D x 28.5H Leather/Fabric Starting At..... \$2186

Features:



A. Optional tablet arm is available in all standard Global laminates and are also offered in several MDF colors. Please specify. B. Optional Two-Toned (Leather/Fabric) combination is available. Please specify at time of ordering.

Prairie

Prairie is proportioned to work well where space is limited, with transitional styling ideal for reception or lounge seating areas.



Lux

Fabric Starting At Leather Starting At

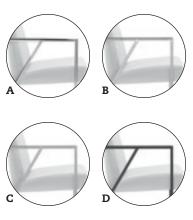
\$1771 \$3154 Fabric Starting At Leather Starting At..... \$1829 \$4293 The Lux series combines traditional elegance with contemporary proportions. Lux complements a broad range of commercial and business environments including corporate offices, reception areas and hospitality applications.



with wantac (1 with) tego.		
80W x 33D x 33H		
Fabric Starting At	\$2633	
Leather Starting At	\$5784	
0	-	

ML is a contemporary interpretation of classic minimalist styling and is well suited to reception areas, modern offices and hospitality applications.

Finishes:



A. Chrome (CH). B. Brushed Chrome (BRC). C. Tungsten (TUN). D. Black (BK).



ML2630

 ML2630 Lounge Chair - Shown in

 Allante Vinyl, White (A48E)

 26W x 30D x 34H

 Pabric Starting At

 Leather Starting At

 \$1269

 Leather Starting At

 ML2121 Ottoman
 Not shown

 21W x 21D x 17H
 Fabric Starting At

 Fabric Starting At
 \$720

 Leather Starting At
 \$973

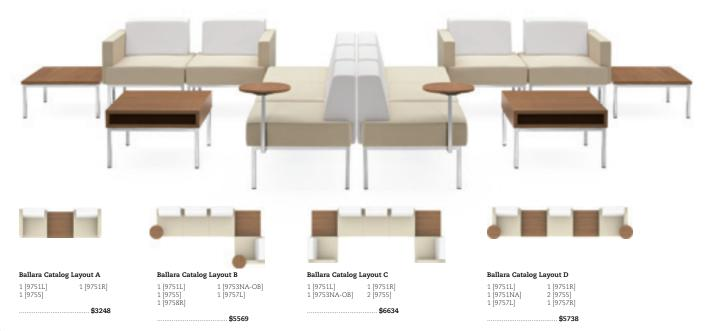


ML6634

Ballara

Layout shown in shown in Momentum Ace Bisque (AC71)/ Ultraleather Ermine (UL27) with Chrome (CH) frame. Wood laminate shown in Winter Cherry (WCR).

Ballara is a collection of single and modular seating units that incorporate lounge, table and tablet, and power components. Ballara units can gang together to incorporate an infinite number of lounge seating scenarios.



The simple geometry and slim proportions of the Wind series creates a relaxed and open atmosphere even when space is at a premium.

With a broad offering of arm and armless sofas, benches,



Wind Linear



Caprice

Caprice is an all-purpose, light scale guest chair available with various leg configurations. Molded black armcaps enhance the comfort and durability of the chair.



304

3DAY

Not shown Starting At.

3365

3DAY

Starting At..

Willows, Catkin 25W x 24D x 31.5H

3365LM Armchair - Leather/Mock

3365 Armchair - Fabric - Shown in Victor


\$545

\$687

3365CLM Armchair with Casters Leather/Mock - Not shown Starting At.....\$781



3370LM Armchair Counter Height Stool Leather/Mock - Not shown List Price Starting At\$798 Features:



A. Durable Polypropylene Armcaps.
B. Finished Seat Bottom. C. Casters available on 4-legged models. D. Finished Seat Back.

Rest

Ergonomic Features: M, N

A complement to the Ride ergonomic series, Rest features a polypropylene detailed back design with upholstered seat accented with Black suede side panels.



 2604 Armchair with four legged base

 Shown in Oxygen, Nutmeg (OX08)

 24W x 23D x 33.75H

 Fabric Starting At

 Leather Starting At

 \$796

 2604C Armchair with four legged base

 with casters - Not shown

 24W x 23D x 33.75H

 Fabric Starting At

 Leather Starting At


 \$840





Stool - Armiess	
Shown in Oxygen, Nutmeg (OX08)	
21W x 23D x 45.5H	
Fabric Starting At \$60	2
Leather Starting At \$80	2
-	

Features:



A. Upholstered Back Pad (front view).
B. Upholstered Back Pad (back view).
C. Casters - Available on all 4-legged Rest models (2604C or 2614C).
D. Black suide side panels.

Marche

Marche is multi-use seating utilizing wood and metal design accents. Wood backs are available closed, open or upholstered. Metal legs are standard in black and are available in optional chrome, brushed chrome or tungsten finishes. Three complementary bar stools complete the series.



Side Chair with closed wood back and upholstered seat - Shown in Walnut (TWM) and Designtex Valet, Café Olé 20W x 21D x 31.5H Fabric Starting At Leather Starting At... \$758 \$959



Side Chair with open wood back and upholstered seat - Shown in Walnut (TWM) and Designtex Valet, Café Olé 20W x 21D x 31.5H Fabric Starting At Leather Starting At.... \$758 \$959



Side Chair with closed wood back and upholstered seat and back - Shown in Walnut (TWM) and Designtex Valet, Café Olé 20W x 21D x 31.5H Fabric Starting At .. \$766 Leather Starting At. \$1075



8624S

8624S Bar Stool with closed wood back and upholstered seat - Shown in Walnut (TWM) and Designtex Valet, Café Olé 21.5W x 21D x 43H Fabric Starting At .. \$987 Leather Starting At. \$1200

8621S Bar Stool with open wood back and upholstered seat - Not shown 21.5W x 21D x 43H Fabric Starting At ... \$987 Leather Starting At... \$1200

Zooey

The Zooey chair is a contemporary side chair available in an array of mesh back color options. Metal frame is standard with black finish, but available with optional tungsten or chrome legs. Designed by Zooey Chu.



Side Chair with mesh back - Shown in Coal Black mesh (ZM69) 23W x 24D x 36.5H Fabric Starting At . \$670





ZM10

Sandy Beach

ZM15

Quarry Grey









ZM11 Desert Sand

ZM12 Orange Sunset

Chocolate Fountain

ZM14 Arctic Blue



7M16

Tidal Wave





ZM18

ZM13



7M17 Ivy Moss

Red Rose

7M69 Coal Black





(upholstered back pad or partially open wood back) and Ergonomic Features: M, N eleven wood finishes. DE 4075 4075 (front view) 4076 4076 (front view)

Armchair with solid wood frame and upholstered back - Shown in Sprinkle, Black (S110) and Cherry (ACM) finish 24.5W x 23.5D x 32H Starting At \$595





Starting At.....

Armchair with solid wood frame and wood back - Shown in Spirikle, Black (S110) and Cherry (ACM) finish 24.5W x 23.5D x 32H

\$575

Diplomat

2106 & 2107 Ergonomic Features: A, B, C, M, N, S 2105 & 2108 Ergonomic Features: M, N



2105 Armchair - Shown in Momentum Impact Sesame (IM26) with Honey (AHM) arms and standard Black (BK) frame 24.5W x 26.5D x 34H Starting At \$485

2108 Armless Side Chair - Not shown 21.5W x 22D x 33H Starting At \$343



Armless Bar Height Stool - Shown in Momentum Impact Sesame (IM26) with Honey (AHM) arms and standard Black (BK) frame 21W x 23.5D x 44.5H Starting At.. \$495

2106

environment.

High Back Tilter - Shown in Momentum Impact Sesame (IM26) with Honey (AHM) arms and base 24.5W x 27D x 43.5H Starting At..... \$748



A sculpted back with sweeping wood arms and metal frame provides clean styling for every area of the office

Islands seating highlights clean lines with the warmth of natural wood trim. Choose from two back styles

> **Medium Back Tilter** - Shown in Momentum Impact Sesame (IM26) with Honey (AHM) arms and base 24.5W x 26.5D x 37H Starting At \$728

Features:





A. Model 2105 features arms in a warm wood finish. Available in all standard Global wood finishes. **B.** An optional Tungsten (TUN) frame is available.

90 | Globaltotaloffice.com

Avenue

Ergonomic Features: M, N

Elegantly curved arms and legs. Picture frame back style. Webbed seat for additional comfort.





9537 (TMM)



Savoir

Ergonomic Features: M, N

Wood guest seating with the comfort of an upholstered back or the elegance of a carved wood back panel.



1	
9536	
Drama, Beige	th fan back - Shown in
(AHM)	(D807) and Honey Finish
24W x 24.5D	x 35.5H
Fabric Startin	Ig At \$911

Leather Starting At.

\$1133

Twilight

Ergonomic Features: M, N

Flared back design is available in wood or with an upholstered cushion, with or without arms.



 2194 Armchair with Upholstered Back

 Shown in Crescent, Lemon (704) with

 Black Frame (BK)

 23.5W x 22D x 35H

 Fabric Starting At

 Leather/Mock Starting At

 \$525

 2194C Armchair with Upholstered Back

 and Casters - Not shown

 23.5W x 22D x 35H

 Fabric Starting At

 Leather/Mock Starting At

 \$464



 2195C Armless Chair with

 Upholstered Back and Casters - Not

 shown

 22W x 22D x 35H

 Fabric Starting At

 Leather/Mock Starting At

 \$\$411

 Leather/Mock Starting At





2197 Armless Bar Stool - Not shown 20W x 22D x 45H Fabric Starting At**\$527** Leather/Mock Starting At**\$666**



Features:



A. An optional Tungsten (TUN) frame finish is available. B. Caster models available except on stool height varieties.

Duet

Duet features a ½ inch diameter, chrome plated, solid steel frame that incorporates a built-in wall saver feature. Duet models 6621 and 6621G can be stacked and stored up to 40 high on an optional mobile dolly. Designed by Zooey Chu.



INstock Duet Models



INSOCK CARACTERISTICS Armchair with polypropylene seat and back - Shown in Asphalt Night (BLK) 25.5W x 23D x 32.25H Price As Stocked \$223




6621 (back)

INstock Buckey Armless Chair with polypropylene seat and back - Shown in Asphalt Night (BLK) 20.5W x 23D x 32.25H Price As Stocked \$158



Price As Stocked \$473

Features:



A. Upholstered seat (shown above) and upholstered seat and back models are also available. **B.** Optional writing tablet flips up to allow easy entry. Offered in Black phenolic material. **C.** Two types of racks are available: book rack and backpack rack. **D.** Integrated ganging available for selected armless chairs. **E.** Ganging bracket set for use with all armless chairs with non-integrated ganging feature. Consists of two same size brackets that snap on the front and rear of the sled base. **F.** Wall saver leg design.

INstock Finishes - Duet



Polypropylene - Asphalt Night (BLK), Platinum (PLT)

Select armless models feature a patented interlocking feature that allows the chairs to be neatly locked together in rows. 6624 Dolly (shown below and bottom left) allows select models to stack up to 40 high.



Shown left to right: 6621 in Platinum (PLT) stacked on 6624 Dolly, 6621G in Platinum (PLT).

Additional Duet Models normal lead time applies




6628 Armless Chair with upholstered
seat and back - Not shown
20.5W x 23D x 33.25H
Fabric Starting At \$260
Leather Starting At \$500







6660 Counter Stool with arms Shown in Sea Glass (SEG) 25.5W x 23.5D x 39.5H Price Starting At.....\$390




Duet is available in a wide range of colors

A. Tiger Orange (TIO). B. Latte Beige (LAB). C. Daffodil Day (DFD). D. Asphalt Night (BLK). E. Sea Glass (SEG). F. Platinum (PLT). G. Lip Smacker (LPS). H. Caribbean Surf (CRS). I. Ivory Clouds (IVC). J. Coffee Bean (CFB).

Sonic

Sonic is ideal for meeting rooms, office guest seating, food facilities, lecture halls, and just about anywhere. The molded seat and back offer exceptional durability and ease of cleaning, while the breathable mesh back provides additional flexibility and comfort.



INstock Sonic Models



INstock Finish - Sonic




INstock BARNARY Stacking Armchair with polypropylene seat and back - Shown in Black (BK) - with Polished Aluminum Frame (ALU) 23W x 21.5D x 33H Price As Stocked \$235 **Additional Sonic Models** (normal lead time applies)



6514MB



Sonic and Sonic Beam Shell Colors normal lead time applies



Polypropylene - Black (BK)

BK

A. Black (BK). B. Burgundy (BU). C. Blue (BL). D. Grey (GR).

Sonic Beam

Sonic beam is available in three lengths to accommodate up to four seating units. Seat and table modules can be placed in any order along the beam.



6500S3 / 6502 / 6507

Sonic Beam Seat and Back Options normal lead time applies



A. Polypropylene seat and back. B. Upholstered seat with polypropylene back.C. Upholstered seat and upholstered pad on black polypropylene back.

Zoma

Ergonomic Features: M, N

Contemporary design-sensitive guest seating featuring wide flat, flared arms and elliptical tubular framing. The back of the chair is heavily compound-curved providing comfort and support while in various seating postions. Zoma offers a wall saver frame and stacks up to 5 high on the floor. Designed by Zooey Chu.





 Features:



A. Easy grip, broad flared arms extend to the front of seat. B. Wall saver leg design.

Sidero

Ergonomic Features: M, N

Multi-purpose seating with a sculptured look, featuring wide curved arms and a round tubular steel frame. Fourlegged side chairs offer a wall saver frame and stack up to 5 high on the floor. Designed by Zooey Chu.



INstock Sidero Model

Additional Sidero Models (normal lead time applies)









Features:





A. Fiberglass reinforced nylon curved arm design.
B. Wall saver leg design.

INstock Fabrics - Sidero



Urban - Beach Day [UR15], Granite Rock [UR20]



Comet

Comet is a classic metal, general use reception/ meeting chair. Its powder coat epoxy finished tubular frame and padded seat cushions combine comfort with long lasting durability.



INstock Comet Models









INstock Fabrics - Comet



Sprinkle - Black [S110], Graphite [S111]





Sprinkle, Graphite (S111)





Textiles and Finishes




Care & Cleaning

Fabrics: To extend the life of your seating upholstered in fabric, regularly dust the chair to prevent airborne particles from penetrating the fabric surface. For light soiling, use a damp cloth and blot the spot with very slight pressure, taking care never to soak the fabric. Dry with a clean cloth by blotting - never rub the fabric. More intense stains can be treated the same way, but with a mild detergent. Always test fabric first in an unseen area before using any cleaning method.

Leather: For regular cleaning, simply use a soft damp cloth, taking care not to soak the leather. For more thorough cleaning treatment, soak a soft cloth in mild soap solution and wipe surface in a light circular motion. Repeat with clean water. Allow to dry and polish with a soft dry cloth. Do not use detergents, aerosol sprays or other polishes.


Wood Seating & Desk Finishes: Follow the direction of the grain, wipe with a soft damp cloth, then a dry one. For heavier soils, try a mild soap solution, then repeat the above steps. Laminate & Painted Metal Finishes: Using a soft cloth, simply wipe the surface with a mild soap solution or glass cleaner. Always use a dry cloth and circular motion to prevent streaks.

Textiles Leather, Vinyl & Fabric





Textiles Fabric



Imprint - Grade 4

IM70 Almond - shown

IM74 Candy Apple IM75 Ocean

IM76 Navy IM77 Green Tea

with Teflon

IM71 Cork

IM72 Sand IM73 Currie

Contents: 100% Post Consumer Recycled Polyester

Contents: 100% Recycled Polyester with Teflon IM78 Celery MT20 Desert - shown MT28 Chocolate **OX01** Cabernet - shown IM79 Oregano IM80 Walnut IM81 Paprika MT29 Burgundy MT30 Grey MT31 Quarry MT21 Sand OX02 Lime MT22 Moss MT23 Orange OX03 Verde OX04 Navy IM82 Graphite IM83 Slate MT24 Sunset MT25 Blue MT32 Black OX05 Roval MT33 Arctic IM84 Licorice MT26 Wave MT27 Green Quantum - Grade 4 Replay - Grade 4 Renewal - Grade 4 Contents: 60% Recycled Polyester, 40% Rayon Contents: 70% Rayon, 30% Recycled Polyester お子いれ子いた - ETT ... FT ... FT ... FT 117 MJ - FT - FT -- FT 17 - KY - KY - KY - KY - KY

Match - Grade 4

QU20 Cinder - shown QU21 Copper OU22 Carmel QU23 Cantaloupe QU24 Paprika

OU25 Blue Haven QU26 Forest QU27 Raspberry QU28 Azure QU29 Marbles

RN39 Melon RN40 Blueberry RN41 Blue Bayou RN44 Tomato **RN45** Amethyst RN47 Ochre

RN30 Pewter - shown

RN32 Cherry Fields RN33 Volcanic Ash

RN34 Thunderstorm RN36 Blue Grass RN38 Leaf

RN31 Cork

Oxygen - Grade 4 Contents: 60% Recycled Polyester, 40% Rayon




0X06 Chestnut OX07 Wine OX08 Nutmeg OX09 Sable OX10 Nero

Contents: 100% Post Consumer Recycled Polyester

RP20 Taupe - shown RP21 Caramel RP22 Paprika RP23 Wine RP24 Ocean RP25 Navy RP26 Pistachio RP27 Moss

RP28 Turquoise RP29 Teal RP30 Autumn RP31 Dark Chocolate RP32 Slate RP33 Dove RP34 Coal

Textiles Fabric



Textiles Fabric



Finishes Seating, Laminate & Wood Veneer

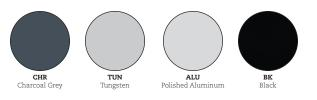
Seating Trim Finishes - Wood

Please consult the GLOBAL List Price Book for finish availability on specific products.



Base Finishes - Metal & Plastic

Please consult the GLOBAL List Price Book for finish availability on specific products.



Global gratefully acknowledges the following vendors for their participation with the production of this product catalog.





Wood Veneer Finishes - Desks, Workstations & Tables Please consult the GLOBAL List Price Book for finish availability on specific products.



Laminate Finishes - Desks, Workstations & Tables

Please consult the GLOBAL List Price Book for finish availability on specific products.

Laminates Product Designation

Adaptabilities

AWC Avant Cherry AWH Avant Honey BLK Black BRC Brushed Cobalt CSJ Constellation Java DES Dark Espresso QTM Quartered Mahogany SOG Storm Grey TFW Tiger Fruitwood TMA Tiger Mahogany TMP Tiger Mahogany TMP Tiger Mahole TWL Tiger Walnut WCR Winter Cherry WHT White

Bridges

AWC Avant Cherry AWH Avant Honey BLK Black BRC Brushed Cobalt GSJ Constellation Java DES Dark Espresso QTM Quartered Mahogany SOG Storm Grey TFW Tiger Fruitwood TMA Tiger Mahogany TMA Tiger Mahogany TMP Tiger Manle TWL Tiger Walnut WCR Winter Cherry DWT Designer White

Boardroom/Alba

Meeting Tables AWC Avant Cherry AWH Avant Honey BLK Black BRC Brushed Cobalt CSJ Constellation Java DES Dark Espresso **GRY** Grey QTM Quartered Mahogany SOG Storm Grey TFW Tiger Fruitwood TMA Tiger Mahogany **TMP** Tiger Maple TWL Tiger Walnut WCR Winter Cherry WHT White

Bungee Tables

AWC Avant Cherry AWH Avant Honey BLK Black BRG Brushed Cobalt GSJ Constellation Java DES Dark Espresso QTM Quartered Mahogany SOG Storm Grey TFW Tiger Fruitwood TMA Tiger Mahogany TMA Tiger Mahogany TMP Tiger Mahogany TMP Tiger Mahogany TWP Tiger Walnut WCR Winter Cherry WHT White

Dufferin

Worksurface Top & Drawer/ Door Fronts, Body Finishes Wood Veneer VBO Biscotti **VBM** Caramel Bamboo **VCW** Cocoa Walnut **VDC** Dark Cherry **VEW** Espresso Walnut **VHM** Hazlenut **VMS** Honey Maple **vjo** Java **VLW** Latte Walnut **VNC** Natural Cherry VMP Natural Maple VRC Red Cherry **VTW** Tuscan Walnut VWC Warm Cherry VWL Walnut

Body Finishes - Laminate BLK Black CGY Custom Grey DVG Dove Grey HGT Taupe PLT Platinum SOG Storm Grey STG String WHT White

Junction/ Connectables

AWC Avant Cherry AWH Avant Honey BLK Black BRC Brushed Cobalt CSJ Constellation Java DES Dark Espresso GRY Grey QTM Quartered Mahogany SOG Storm Grey TFW Tiger Fruitwood TMA Tiger Mahogany TMP Tiger Mahogany TMP Tiger Mahole TWL Tiger Wahut WCR Winter Cherry WHT White

Correlation

AWC Avant Cherry AWH Avant Honey BLK Black BRC Brushed Cobalt CSJ Constellation Java DES Dark Espresso QTM Quartered Mahogany SOG Storm Grey TFW Tiger Fruitwood TMA Tiger Mahogany TMA Tiger Mahogany TMP Tiger Mahogany TMP Tiger Mahogany TWI Tiger Walnut WCR Winter Cherry WHT White

Divide

AWC Avant Cherry AWH Avant Honey BLK Black BRC Brushed Cobalt CSJ Constellation Java DES Dark Expresso GRY Grey QTM Quartered Mahogany SOG Storm Grey TFW Tiger Fruitwood TMA Tiger Mahogany TMP Tiger Maple TWL Tiger Walnut WCR Winter Cherry WHT White

e0+

AWC Avant Cherry AWH Avant Honey BLK Black BRC Brushed Cobalt CSJ Constellation Java GRY Grey QTM Quartered Mahogany SOG Storm Grey TFW Tiger Mahogany TMA Tiger Mahogany TMP Tiger Maple TWL Tiger Maple TWL Tiger Maple WHT White

Genoa

AWC Avant Cherry AWH Avant Honey BLK Black CSJ Constellation Java DES Dark Espresso GRY Grey QTM Quartered Mahogany TFW Tiger Fruitwood TMA Tiger Mahogany TMP Tiger Mahogany TMP Tiger Mahogany TMP Tiger Mahoe TWL Tiger Walnut WCR Winter Cherry WHT White

Halton

AWC Avant Cherry AWH Avant Honey BLK Black BRC Brushed Cobalt CSJ Constellation Java DES Dark Espresso GRY Grey QTM Quartered Mahogany SOG Storm Grey TFW Tiger Fruitwood TFM Tiger Mahogany TMP Tiger Maple TWL Tiger Walnut WCR Winter Cherry WHT White

Princeton

AWC Avant Cherry AWH Avant Honey DES Dark Espresso TMA Tiger Mahogany TMP Tiger Maple TWL Tiger Walnut WCR Winter Cherry WHT White

StreamLINE

AWC Avant Cherry AWH Avant Honey **BLK** Black BRC Brushed Cobalt CSI Constellation Java CSL Constellation Latte CSV Constellation Vanilla DES Dark Espresso GRY Grey QTM Quartered Mahogany SOG Storm Grey TFW Tiger Fruitwood TMA Tiger Mahogany TMP Tiger Maple TWL Tiger Walnut WCR Winter Cherry WHT White

Zira

AWC Avant Cherry AWH Avant Honey BLK Black BRC Brushed Cobalt CSJ Constellation Java DES Dark Espresso QTM Quartered Mahogany SOG Storm Grey TFW Tiger Maple TMA Tiger Maple TWL Tiger Maple TWL Tiger Maple TWL Tiger Maple WCR Winter Cherry WHT White

Metal Standard

Finishes Filing & Storage



Metal Textured

Please consult the GLOBAL List Price Book for finish availability on specific products.



Metal Special Order

Please consult the GLOBAL List Price Book for finish availability on specific products.








- Our most popular models made to order
- Choose from nearly 400 textiles
- Every product ships in just 3 days!

An extensive product offering shipped within 3 days!



Order these products in any of the following textiles!

GRADE 1

Leatherite (File Buddy only)

GRADE 3 Drama Urban

Urban Jenny Pebbles Quilt Shard Sprinkle Station Styx Time

GRADE 4 Allante Vinyl Imprint

Match Replay Softhide Vinyl

GRADE 5

Ace (Momentum) Axis (Momentum) Couture Epic (Momentum) Expo (Momentum) Fuse (Momentum)

Beeline (Momentum) Canter (Momentum) Hue (Momentum) Impact (Momentum) Solace (Momentum) Vario (Momentum)

GRADE 6

GRADE 7 Genuine Leather/Mock Leather (for Alero, Troy, Softcurve, Aspen, Accord, Synopsis only) Venue (Momentum)

GRADE 10 Genuine Leather

(for Alero, Troy, Softcurve, Aspen, Accord, Supra, Synopsis only)

GRADE 12 Contract Leather

(for Alero, Troy, Softcurve, Aspen, Accord, Supra, Synopsis only)

For additional textile reference, please visit www.globaltotaloffice.com and click on the Textiles & Finishes tab.

For additional "3-Day Quick Ship" models, check with your local representative or visit www.globaltotaloffice.com.

don't worry we've got you covered

OFFERING YOU A LIFETIME OF VALUE THAT'S ALWAYS IN STYLE



YOU CAN FEEL GOOD ABOUT YOUR DECISION TO BUY GLOBAL FURNITURE.

We have you covered so you can enjoy your purchase without worrying about future quality issues.

WHAT'S COVERED UNDER THE GLOBAL LIFETIME WARRANTY?

Global's Lifetime Warranty covers seating, desks, tables, panels, metal storage and filing...everything you would need in a contract work environment covered for the life of the product.

NO WORRIES on plastic components, casters, glides, pneumatic cylinders, arm structures, arm caps, metal and wood frames as well as bases.

NO WORRIES on drawer slides, trays, locks, keys, metal legs and grommets.

NO WORRIES on panel frames, edges and work surfaces.

WHAT IF I NEED MORE INFORMATION?

Consult the current Global list price book or simply contact Global Customer Relations at 800-220-1900.

Everything you would need in a contract work environment covered for the life of the product.



think global think green





LEED PARTNERSHIP PROGRAM

REENGLIARD

desking • seating • reception • filing

LEVEL 2 CERTIFIED Many programs in various categories

Products can help you earn credits

GREENGUARD CERTIFIED Children & Schools Certified

THE ENVIRONMENT We believe now more than ever, that it is our responsibility to protect the environment and our precious natural resources for future generations. The growing importance of energy and environmental concerns continues to challenge us in this ever changing marketplace.

As an industry leader, Global continues to take proactive steps towards reducing the negative impacts on the environment. We are building "healthier" offices; investing in Research & Development and new technologies; reducing waste and the consumption of energy; and improving the quality of the air we breathe, all which can have a significant impact on our quality of life.

Epoxy Powder coating process is solvent free. No harmful VOC's or lead. No toxins are released into the atmosphere.



Global's recycled fabrics offer affordable, environmentally responsible alternatives to commercial textiles. We recycle 35,000 lbs of fabric offcuts weekly.

powder paint process:

more recycled fabric

less to the landfill

talk to us about our

we've diverted

leed partnership program

98% paint recovery and reuse



Global has the products and resources to help your projects achieve LEED certification.


> New technology allows us to reduce glue usage by 50%. In addition, our polyurethane glue reduces emissions and requires less energy to apply.

Global Wood waste reduction per year (tons)

90% of our wood waste from landfill in four years

For further information on Global's environmental initiatives, please visit http://www.globaltotaloffice.com/enviro/

think global[™] think G20





INTRODUCING THE G20. SEE PAGE 60 FOR MORE INFORMATION.





Ergonomic Features



A TENSION ADJUSTMENT

Increase or decrease to match body weight. Allows you to rock comfortably, without heavy pushing, reducing muscle fatigue.



B CHAIR TILT LOCK

Lock the tilt movement in position(s) to accommodate your working posture. Allows you to lock your chair in a comfortable and supportive position. (can be either single position or infinite style).



C SEAT HEIGHT

Raise or lower to allow your feet to rest flat on the floor. Avoids pressure under your thighs, easing blood flow.



D BACK HEIGHT

Raise or lower to position lumbar support in your lumbar area. Reduces likelihood of back pain.



E SEAT DEPTH

Change the depth of the seat to accommodate the length of your thighs. Keeps your back in contact with the backrest while avoiding pressure behind your knees.



F FORWARD SEAT ANGLE

Allows chair to tilt forward changing the angle of your thighs in relation to the floor. Helps reduce disc pressure during forward leaning tasks.



G BACK ANGLE

Adjust to change the angle of your torso in relation to your thighs. Helps reduce disc pressure and relaxes your back muscles.



H ARM HEIGHT

Raise or lower to support your forearms. Reduces muscular effort in neck and shoulders, minimizing risk of pain.



I KNEE-TILT MOVEMENT

Chair tilts from a pivot point at the front of the seat. keeping your feet on floor as you rock. Maintains stability while enhancing blood flow



Allows outward movement of armrests to match shoulder breadth. Ensures armrests properly support forearms, reducing muscular effort in neck and shoulders.



L SYNCHRO-TILT MOVEMENT

Backrest reclines at a faster rate than the seat, increasing the angle between your torso and thighs. Enhances comfort and encourages dynamic body movement.



M WATERFALL SEAT EDGE

Reduces pressure at the back of the knee, contributing to good blood flow.



N PROPERLY CONTOURED CUSHIONS

Support the body effectively, allowing you to sit longer without discomfort.



P VIBRATING BACK/SEAT Soothing effect contributes to your relaxation during work breaks.

Q WIDTH ADJUSTABLE ARMS



R ARM ROTATION

Rotate armcap to support your forearm in various positions. Reduces muscular effort in neck and shoulders, minimizing risk of pain.



S CENTER-TILT MOVEMENT

Chair tilts from a pivot point under the center of the seat allowing you to rock. When your feet are well supported, blood flow is enhanced



T PUSH BUTTON

Push to activate control. Location within reach increases your adjustment. Promotes good posture as you move to various positions.

Maximize Your Ergonomic Seating

Every Global chair is built with features that are ergonomically designed to promote proper posture and provide maximum comfort. While fully supporting your body, these

Index

DESKS & WORKSTATIONS

Adaptabilities6-9
Bridges17
Divide 9, 12-13
Dufferin14-15
eO+18
Genoa10-11
GPS II Panels18
Office Accessories19
Princeton2-5, 41
Streamline16
Zira12-13

FILING & STORAGE

File Buddy 29, 109
G Series Pedestals
Laterals 1200
Laterals 1900P24
Laterals 9100P23
Laterals 9300P 16, 22-23
Storage Cabinets
Verticals 250026
Verticals 260027

	Enterprise
	Flexar
TABLES	G20
	Global Accord
Alba 31-33, 56, 99	Global Accord Me
Bungee37	Goal
Citi Tables	Graham
Dawson Tables	Granada

Laminate Boardroom......34-35

SEATING

Alero12-13, 67, 109
Arno 46
Arno Deluxe46
Arti
Arturo
Aspen 12, 41, 69, 109
Auburn52
Avenue 91
Azeo72
Azeo GT72
Ballara86
Beacon52
Caprice
Citi 82-83
Comet 97
Concorde44
Diplomat90
Duet
Enterprise55
Flexar
G20 60, 112
Global Accord6, 16, 36, 42, 109
Global Accord Mesh43
Goal
Graham
Granada76
Granada Deluxe 77, 109
Graphic 3-5, 64, 109

Islands90
Karizma50
Kate
Loover
Lux85
M9
Malaga
Mallorca73
Marche89
Mirage53
ML86
ObusForme70
Obus UltraForme71
ObusForme Executive71
ObusForme Comfort70, 109
Orion84
Prairie 85
Priority
Proietto15, 17, 54
Rest88
Ride
Roma 8, 15, 17, 33, 35-36, 62-63, 109
Savoir 91
Shadow 9, 50
Sidero
Sirena84
Softcurve12, 45, 109
Sonic
Sonic Beam95
Stool Kits81
Supra8, 10, 18, 58, 109
Supra X 59, 109
Synopsis 6, 10, 16, 32, 34, 56-57, 109
Takori 109
Tamiri4 7
Triumph51
Troy

Truform16, 78-79, 109
Truform TS78-79
Twilight91
Tye 66, 109
Weev65
Wind87
Wind Linear87
Zoma11, 95
Zooey 6-7, 89

REFERENCE

3-Day Direct Program 108-109
Environment111
Ergonomic Features Fold Out
Laminate Finishes106-107
Metal Finishes107
Panel Fabrics105
Seating Finishes106
Seating Textiles
Warranty110
Wood Veneer Finishes106



showrooms and distribution centers throughout the united states

SHOWROOMS

Atlanta

The Millennium Building 10 10th Street, Suite 150 Atlanta, GA 30309 T 404.879.0998 F 404.879.9995

Boston One Harbor Street, Suite 104 Boston, MA 02210 T 617.406.5435 800.876.8980 F 617.406.5438

DISTRIBUTION CENTERS

Atlanta Area 2124 Evergreen Boulevard Duluth, GA 30096 T 678.602.4130 800.220.7328 F 678.602.4136

Boston Area 19 Connector Road, Unit 1 Andover, MA 01810 T 978.470.8463 800.876.8980 F 978.470.8920

 Baltimore Area

 Troy Hill Corporate Center

 7030 Troy Hill Drive

 Elkridge, MD 21075

 301.362.9400 800.863.7300

 F 301.362.9444

Charlotte Harris Ridge Business Center 6135 Lakeview Road - Suite 350 Charlotte, NC 28269 T 704.494.4866 F 704.494.4889

Chicago The Merchandise Mart 10th Floor, Suite 1035 Chicago, IL 60654 T 312.755.0843 F 312.755.0837

Chicago Area

E 630 681 1631

Cincinatti Area

F 513.777.5863

8712 LeSaint Drive

Fairfield, OH 45014

Carrollton, TX 75006

F 972.236.1372

1879 Internationale Boulevard

T 630.681.2818 800.866.6497

T 513.777.0009 800.552.3375

Dallas Area 2025 West Beltline Road, #100

T 972 236 1366 800 929 2936

Glendale Heights, IL 60139

335 Treeworth Boulevard Broadview Heights, OH 44147 T 440.546.0065 F 440.546.0092

Cleveland Area

Detroit Area 25925 Telegraph Road Suite 145 Southfield, MI 48034 T 248.357.7211 F 248.357.7241

Denver Area 16401 East 33rd Drive, Suite 50 Aurora, C0 80011 T 303.340.1617 800.275.6655 F 303 340 1657

Ft. Lauderdale Area 560 Sawgrass Corporate Parkway Sunrise, FL 33325 T 954.846.8888 800.331.0529 F 954.846.8110

Houston 7865 Northcourt Road, Building D, Suite 200 Houston, TX 77040 T 713.695.5777 800.935.6468 F 713.695.5778 Ft. Lauderdale Las Olas City Centre 401 East Las Olas Boulevard, Suite 230 Ft. Lauderdale, FL 33301 7 954.763.2684 F 954.763.6870

New York City 386 Park Avenue South, 7th floor New York, NY 10016 T 212.545.9900 888.315.1301 F 212.545.5826

Los Angeles Area 12320 Bloomfield Avenue, Unit A Santa Fe Springs, CA 90670 T 562.484.9686 800.640.0301 F 562.484.9685

Minneapolis Area 2000 Freeway Boulevard Brooklyn Center, MN 55430 T 763.560.8196 800.829.2153 F 763.560.2098

New Orleans Area 901 South Labarre Road, Suite 201 Metairie, LA 70001 T 504.834.6228 800.275.0663 F 504.835.9638
 Philadelphia Area

 119 Greentree Road

 Marlton, NJ 08053

 T 856.596.3390 800.220.1900

 F 856.596.4472

 Phoenix
 4675 East Cotton Center Boulevard,

 Suite 165
 Phoenix, AZ 85040

 T 602.426.0666
 F 602.426.1148

 Pittsburgh Area

 380 Leetsdale Industrial Drive

 Leetsdale, PA 15056

 T 724.385.1200

 F 724.385.1207

San Antonio Area 6950 Alamo Downs Parkway, Suite 100 San Antonio, TX 78238 T 210.684.8450 800.683.4000 F 210.684.3700

San Francisco Area 44091 Nobel Drive Fremont, CA 94538 T 510.897.4150 888.418.4800 F 510.897.4156 **St. Louis** 5 Document Drive St. Louis, MO 63114 T 314.432.4463 F 314.432.4471

Washington, DC 1130 Connecticut Avenue Washington, DC 20036 T 202.659.0230 F 202.659.0306

Seattle Area Oakesdale Commerce Center 820 Southwest 34th Street Building W7, Suite A Renton, WA 98057 7 425.291.9282 888.218.2600 F 425.291.9287

St. Louis Area 11617 West 81st Street Lenexa, KS 66214 T 913.310.9963 800.796.0770 F 913).310.9976

 Tampa Area

 10351 Windhorst Road

 Tampa, FL 33619

 T 813.621.6272

 F 813.621.7958

value is always in style.

GLOBAL

Global US Headquarters 17 West Stow Road, Marlton, New Jersey 08053 T 856.596.3390 800.220.1900 F 856.596.5684 globaltotaloffice.com